

# **Manufacturing Sea Strainers with a Focus** on Quality, Efficiency and Reliability

- Thompson SeaStrainer
   Duplex Strainers
- Basket Strainers

- Disc Filters





















### **Catalogue Registration Form**

The information requested in this form will be used to update the information we have on record for you. The information you provide will be for internal use only. This will enable us to send you periodic updates to the catalogue with our most current product information.

Please provide us with the following information.			
Company Name:			
First Name:			
Last Name:			
Street Address:			
City:			
State:			
Zip Code:			
E-Mail Address:			
Phone Number:			
Fax Number:			
Comments:			

MLIC-IND04

<sup>\*\*</sup>Please detach at dash line and return to Miller-Leaman, Inc. to complete Catalogue Registration. The completed information can be faxed to (386) 248-3033 or mailed to Miller-Leaman, Inc., 800 Orange Avenue, Daytona Beach, FL 32114



800 Orange Avenue • Daytona Beach, FL 32114 phone 386.248.0500 • toll free 800.881.0320 fax 386.248.3033 • www.millerleaman.com

THANK YOU...for considering our innovative filtration products. This catalogue is designed to give you all the necessary information to promote our filtration products. If you find that you need additional information, or clarification on information that you see, please do not hesitate to contact us.

In addition to the exceptional quality of our products, customer satisfaction is our highest priority. There are many filtration manufacturers competing in our market; therefore, we will endeavor to differentiate ourselves by offering unique products backed by a dedication to customer satisfaction.

For additional information please visit our website at <a href="www.millerleaman.com">www.millerleaman.com</a>. On our website, you will find extensive technical information including 3D model drawings, product owner's manuals, and other valuable information.

We would appreciate the opportunity to assist you with any filtration applications you are working on. Our toll free number is 1-800-881-0320. You can also e-mail us at <a href="mailto:sales@millerleaman.com">sales@millerleaman.com</a>. We look forward to building a long-lasting, mutually beneficial relationship with your company.

Expect the Best,

Chris Shuster
Chris Shuster

Vice President, Sales & Marketing



### Primary Contacts at Miller-Leaman, Inc.

### **SALES & CUSTOMER SERVICE**

CHRIS SHUSTER: Vice President of Sales and Marketing

chrisshuster@millerleaman.com

Contact for any questions or comments regarding sales and marketing, distribution, technical product information and customer service.

**DAVID ROMEO**: Sales Engineer

romeod@millerleaman.com

Contact for any questions or comments regarding custom engineered systems, technical product information and customer service.

**ERIC WILLIS**: Sales Engineer

ericwillis@millerleaman.com

Contact for any questions or comments regarding custom engineered systems, technical product information and customer service.

STACY BRINKERHOFF: Sales & Customer Service

sbrinkerhoff@millerleaman.com

Contact for any questions or comments regarding sales, technical product information and customer service.

### ADMINISTRATIVE & CUSTOMER SERVICE

LARRY CALL: Controller

larrycall@millerleaman.com

Contact for questions or comments regarding accounting information, purchasing information and human resources

JOEL LABASH: Accounting & Customer Service

jlabash@millerleaman.com

Contact for questions or comments regarding accounting information, order or shipment status and tracking information.

### **ENGINEERING**

JACK LARSEN: Head Engineer

larsenj@millerleaman.com

Contact for any questions or comments regarding engineering information and technical product information.

### **Table of Contents**

Strainer Product Summarypa	ge 6
Thompson SeaStrainerspa	ge 29
Thompson SeaStrainer - Instrumentation Options pa	ige 35
Thompson SeaStrainer - Sample Drawingspa	ige 38
Custom Basket Strainers & Duplex Strainerspa	ige 58
Helix Filters - HD Series/HS Seriespa	age 74

# **Strainer Product Summary**







- Diversified Filtration Company est. 1991
- 52,000 sq ft Manufacturing Facility
- Producers of High Quality Stainless Steel Strainers







# MILLER LEAMAN 8







- Government / Military Vessels
- Work Boats
- Offshore Industry
- Yachts
- Racing Boats


















- Manufacturing custom strainers for new construction and retrofit applications
- Custom Thompson SeaStrainers (Simplex & Duplex)
- Custom Basket SeaStrainers (Simplex & Duplex)
- Various materials (316 SS, CuNi, etc)

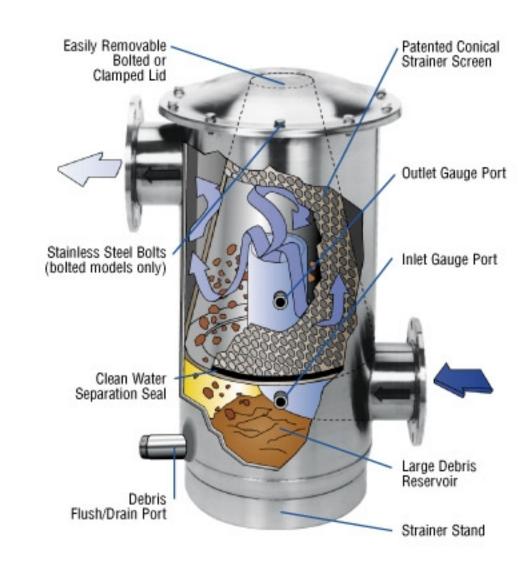


Miller-Leaman Proprietary Product





- Type 304 and Type 316 Stainless Steel (Other Alloys Available)
- 2", 3", 4", 6" Model Sizes (Other Sizes Available)
- Quick-Release Clamp Lid (2", 3", 4")
- Strainer Housings Designed for Suction or Pressure Side of Pump (125 Max Pressure Rating)
- Two Gauge Ports to Monitor Differential Pressure
- Standard Drain/Flush Port 1 1/2" NPT
- 5/64" (2 mm) Perforated Screen is Standard (Other Screen Options Available)







- High Quality, Durable Construction
- Customized to Exact Specifications to Minimize Footprint in engine room
- Flush/Drain Particles from Reservoir, via 1 ½" Port
- Substantially More Screen Surface Area Compared to Traditional Basket Strainers (3 – 5 Times) - Less Maintenance
- Heavy-Duty, Thick Gauge Screen
- Low Pressure Loss (Less than 1 PSI when clean)



### Pressure Differential Alarm (PDA)



- Monitors Inlet & Outlet Pressure
- Signals When Screen Cleaning is Req'd
- Audible/Visual Alarm

### Automatic Timer Flush (ATF-EA-1.5)




- Automatically Purges Strainer Reservoir
- Adjustable Drain/Flush Frequency
   & Duration
- Manual Drain/Flush Switch





### Industry Standard




5/64" Holes

### Miller-Leaman Standard








1/16" Holes



16 Mesh



1/8" Holes

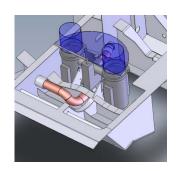


5/64" Holes

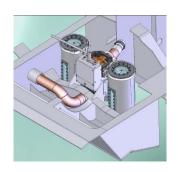


30 Mesh

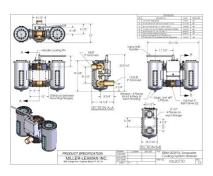




1 - Packaging



2 - Detailed Design



3 - Manufacturing Drawings




4 - Finish Product

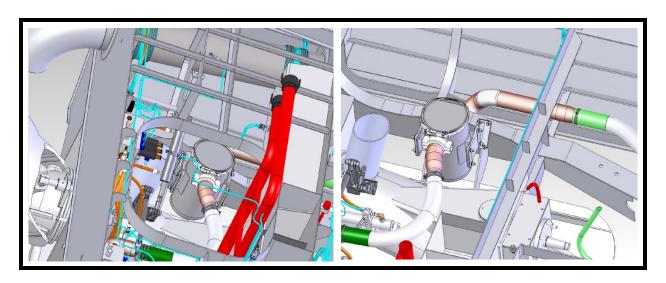


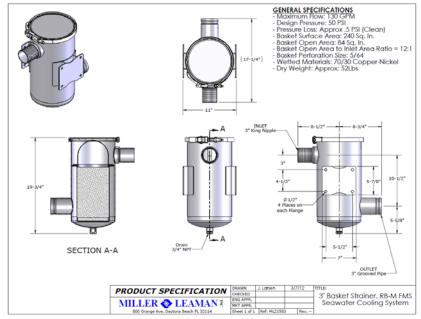
Customized to exact specifications



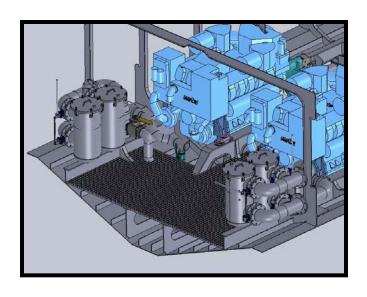


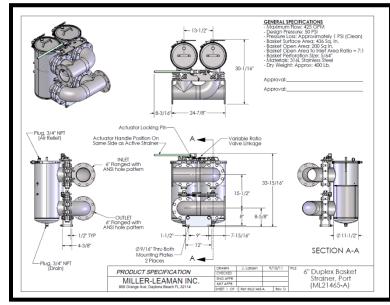






























- Customized to Exact Specifications
- Thompson SeaStrainer Miller-Leaman Proprietary Patented Product
- Capable of Using Various Materials
- Over 20 years Experience Designing Custom Filtration Systems
- Expertise in Stainless Vessel Design and Fabrication
- Unique and Innovative Designs
- Quick Response Times
- Flexible Design Process
- Customer Driven and Dedicated to Customer Satisfaction





Pure Filtration Solutions.

800 Orange Ave – Daytona Beach – Florida – 32114 – Phone 386.248.0500 – Fax 386.248.3033 www.millerleaman.com

# Thompson SeaStrainers



# The Stainless Steel Thompson SeaStrainer

The Stainless Steel Thompson SeaStrainer has created a space for itself in the marine industry by providing builders with a premium-level option for straining sea water.

- Substantially more screen surface area compared to traditional basket strainers and y-strainers
- Lowest pressure drop of any sea water strainer, resulting in optimal performance
- Knowledgeable staff capable of responding to product-related issues immediately
- Customizable to exact specifications, for a variety of applications
- Delivered in a timely manner, keeping your project on schedule
- Less frequent maintenance and easy-access lid assemblies
- Highest quality stainless steel strainer on the market. Matches engine room components with no refinishing, repainting or secondary enclosures needed
- Finest visual and technical example of premium yachtbuilding standards

### A New Sea Strainer for Yacht Builders with Perfection as Their Standard.

BECAUSE THE FINEST YACHTS ARE A COMPILATION OF THE FINEST ELEMENTS.

he stainless steel Thompson SeaStrainer is, quite simply, the

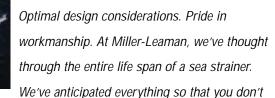
finest sea water strainer available. We created the Thompson SeaStrainer to last as long as your vessel.

The Thompson SeaStrainer is available in Type 304 and 316 stainless steel and features a large conical screen element. Our standard screen element is made from 5/64" perforated (0.077" or 2mm)



material. And, while this is the industry standard, Miller-Leaman stocks a variety of screens to match your custom application.

Precisely crafted by



have to. From start to finish, the Thompson SeaStrainer runs at the top of its class.

Whether your next project is an expeditionary or seasonal yacht, commercial vessel, or military craft, the stainless steel Thompson SeaStrainer is your optimal solution for sea water filtration.

Please contact Miller-Leaman at (800) 881-0320 or sales@millerleaman.com today for additional information, including actual screen samples.



# The Stainless Steel Thompson SeaStrainer



he shape and size of the element are what make the Thompson SeaStrainer more functionally efficient than any other strainer on the market. As water enters the bottom of the strainer housing and flows upward, heavier debris and particulate is accelerated downward (away from the conical screen) into the debris reservoir at the base of the strainer. The particulate is then flushed/drained from the reservoir via the debris flush port. Due to the non-torturous flow path through the strainer, in combination with the large surface area of the conical screens, all models operate with a minimal pressure drop. The Thompson SeaStrainer can also be customized to fit your specific vessel requirements.

CONSTRUCTION	

Housing (All Models):

Type 316 Stainless Steel (recommended for sea water)

Type 304 Stainless Steel (optional)

Strainer Elements:

Screen Frames: Type 316 Stainless Steel Screen Mesh: Type 316 Stainless Steel

Models MLS-4 through MLS-10 use a PVC elbow and riser pipe assembly. Stainless Steel is available on request.

Gaskets: EPDM is standard, other compounds are

available by special order.

All Models: Inlet/outlet gauge ports (1/4" FPT)

Debris flush/drain port (1 1/2" NPT)

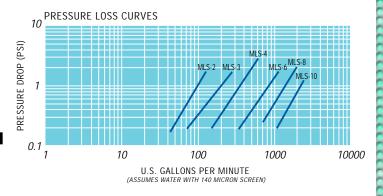
### SCREEN OPTIONS AVAILABLE

5/64" perforated (.077" or 2mm) is standard Fine mesh options: 16, 30, 40, 50, 60, 80, 100, 120, 150, 200

Easily Removable  Bolted or  Clamped Lid	Patented Conical Strainer Screen
	Outlet Gauge Port
Stainless Steel Bolts (bolted models only)	Inlet Gauge Port
Clean Water Separation Seal	
Debris Flush/Drain Port	Large Debris Reservoir
	Strainer Stand

MODEL NUMBER	INLET/OUTLET SIZE & TYPE	MAXIMUM FLOW* (GPM)	MAXIMUM PRESSURE RATING	LID CLOSURE TYPE
MLS-2-T316	2"/NPT	100 GPM	125 PSI	Clamp
MLS-3-T316	3"/NPT	200 GPM	125 PSI	Clamp
MLS-4C-T316	4"/Flanged	350 GPM	125 PSI	Clamp
MLS-4B-T316	4"/Flanged	350 GPM	150 PSI	Bolted
MLS-6-T316	6"/Flanged	750 GPM	150 PSI	Bolted
MLS-8-T316	8"/Flanged	1300 GPM	150 PSI	Bolted
MLS-10-T316	10"/Flanged	2000 GPM	150 PSI	Bolted

<sup>\*</sup>Max flow rate depends on solids' loading and screen sizing



LOCAL DISTRIBUTOR



800 Orange Avenue Daytona Beach, FL 32114 Tel 386.248.0500 Toll Free 800.881.0320 Fax 386.248.3033 E-mail sales@millerleaman.com www.millerleaman.com

### THOMPSON SEASTRAINER

### Data Sheet

Model	Max. GPM	Screen Surface Area	Inlet/Outlet Style	Flush Port Size	Lid Type	Maximum PSI
MLS-2-T316	100	122 sq. in.	Male NPT	1 ½"	Clamp	125
MLS-3-T316	200	200 sq. in.	Male NPT	1 ½"	Clamp	125
MLS-4C-T316	350	367 sq. in.	Flanged	1 ½"	Clamp	125
MLS-4B-T316	350	367 sq. in.	Flanged	1 ½"	Bolt	150
MLS-6-T316	750	745 sq. in.	Flanged	1 ½"	Bolt	150
MLS-8-T316	1,300	1,559 sq. in.	Flanged	1 ½"	Bolt	150
MLS-10-T316	2,000	2,434 sq. in.	Flanged	1 ½"	Bolt	150

If you have any additional product related questions, please call us at (386) 248-0500.

Miller-Leaman, Inc. products undergo constant quality control and improvement evaluations.

The manufacturer reserves the right to make changes and improvements in the products without prior notice.

### MORE TECHNICAL INFORMATION CAN BE FOUND ON OUR WEB SITE AT: www.millerleaman.com

# Supplier shall provide \_\_\_\_\_\_ (qty.) strainers. Strainer shall be designed for a flow of \_\_\_\_\_ gpm, with a maximum pressure loss at maximum flow of 1 PSI. Strainers shall be provided with a \_\_\_\_ perforated/mesh filter element, conical in shape and vertical in orientation. Pressure construction of the strainer housing, flanges, nipples, and screens shall be of T316 stainless steel. Strainers shall be provided with 1/4" gauge ports on inlet and outlet side of screen and with a debris flush port integral to the operation of the strainer. Strainer housing shall be rated for 125/150 PSI operation. Strainers shall be manufactured by Miller-Leaman, Inc. or approved equal.

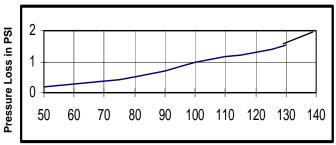
Revised 09/07

## THOMPSON SeaStrainer EFFICIENCY CURVES

### INDUSTRY'S LOWEST PRESSURE DROP

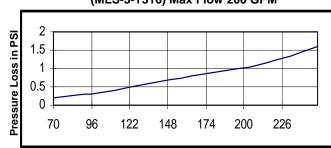
All Thompson SeaStrainers have been designed to operate with less than a 1 PSI pressure loss at maximum flow when clean. This exceptional efficiency results in less energy consumption and reduced operating costs.

### 2" THOMPSON SeaStrainer (MLS-2-T316) Max Flow 100 GPM



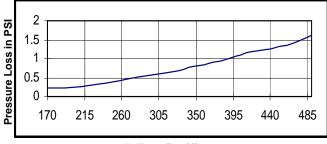
**Gallons Per Minute** 

### 3" THOMPSON SeaStrainer (MLS-3-T316) Max Flow 200 GPM



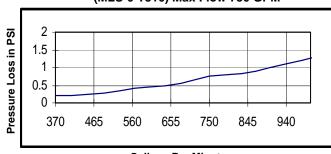
**Gallons Per Minute** 

### 4" THOMPSON SeaStrainer (MLS-4C-T316 & MLS-4B-T316) Max Flow 350 GPM



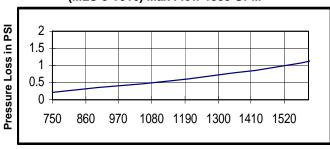
**Gallons Per Minute** 

### 6" THOMPSON SeaStrainer (MLS-6-T316) Max Flow 750 GPM



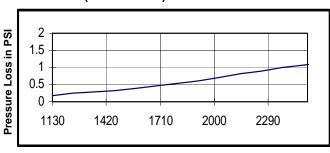
**Gallons Per Minute** 

### 8" THOMPSON SeaStrainer (MLS-8-T316) Max Flow 1300 GPM



**Gallons Per Minute** 

### 10" THOMPSON SeaStrainer (MLS-10-T316) Max Flow 2000 GPM



**Gallons Per Minute** 



800 Orange Ave. · Daytona Beach, FL 32114 tel: 386.248.0500 · toll free: 800.881.0320 fax: 386.248.3033 · www.millerleaman.com

www.millerleaman.com

### **URGENT!**

TO: Sales Department

Miller-Leaman, Inc.
Manufacturer of the
THOMPSON
SeaStrainer

### Fast Fax- Thompson SeaStrainer

Fill out this fact form and your questions will be responded to by an application specialist ASAP. Fax this form to:

(386) 248-3033

Or, call us at 1-800-881-0320 for immediate assistance.

APPLICATION I	FACTS:	***************************************
Flow Rate:	Temperature: Line Size: Max Pressure: Perforated M	
Describe the particle (firm	, soft, slimy, etc.)	
Is there a filter/strainer cu	rrently being used on this a	pplication? If so, what product is
being used and how is it pe	erforming?	· · · · · · · · · · · · · · · · · · ·
Why is filtration required?		
What are the space limitati	ions?	
Name		Title
Company		Phone
Address		
City	State	
Zip		



800 Orange Ave. · Daytona Beach, FL 32114 tel: 386.248.0500 · toll free: 800.881.0320 fax: 386.248.3033 · www.millerleaman.com

# **Thompson SeaStrainer Instrumentation Options**



### **INSTRUMENTATION PACKAGE OPTIONS**



### PRESSURE DIFFERENTIAL ALARM PACKAGE (PDA)

The Pressure Differential Alarm Package (PDA) continuously monitors the pressure drop across the internal conical screen. When the strainer screen becomes dirty, the switch-gauge triggers an audible and visual flashing alarm, intended to alert maintenance personnel when the screen needs to be removed from the housing for manual cleaning. At maximum flow, all Thompson Strainer models operate with less than a 1 PSI pressure loss (when clean). The alarm is factory set to engage when the differential pressure reaches approximately 7 PSID; however, this setting is adjustable by changing the set point contact at the base of the differential pressure gauge. The PDA package comes standard with auxiliary contacts for remote monitoring of the alarm. The PDA is housed inside a NEMA rated enclosure and comes with a 110V / 12VDC wall mount power supply.

### **AUTOMATIC TIMER FLUSH PACKAGE (ATF-EA-1.5)**

The Automatic Timer Flush Package (ATF-EA-I.5) automatically purges particles that have gravitated down into the debris reservoir at the base of the strainer. Purging the reservoir; however, does not clean the internal screen (see above PDA explanation). Depending on the solids' loading of the application, the user simply dials in the FLUSH FREQUENCY (time between flushes) and FLUSH DURATION (length of flush) of the valve. The flush frequency is preset for (24) hours and the flush duration is preset for (8) seconds; these settings can be substantially changed. Based on the parameters programmed, the robust stainless steel ball valve opens and closes. The user can





### PRESSURE DIFFERENTIAL ALARM:

- Monitors Differential Pressure
- Signals When Screen Cleaning is Required
- Audible and Visual Alarm
- Auxiliary Contacts For Remote Monitoring
- Comes With Bracket for Mounting



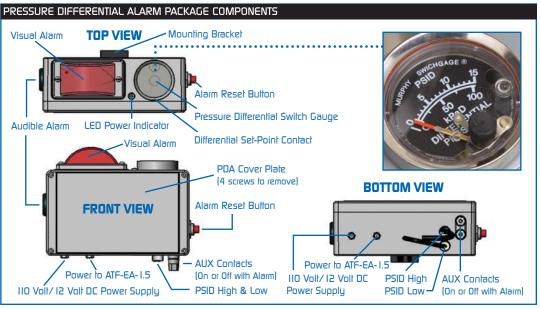
### **AUTOMATIC TIMER FLUSH VALVE:**

- Automatically Purges Particles from Bottom Reservoir
- Robust Stainless Steel Ball Valve
- Adjustable Flush Frequency and Flush Duration
- Manual Flush Override
- Valve Threads On Strainer Flush Port

simply better

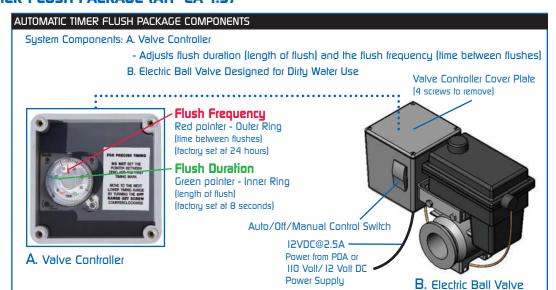
### PRESSURE DIFFERENTIAL ALARM PACKAGE (PDA)





## **AUTOMATIC TIMER FLUSH PACKAGE (ATF-EA-1.5)**







FLUSH VALVE SHOULD BE PLUMBED TO DRAIN WITH  $1\,\%$  (OR LARGER) PIPING. FLUSH LINE SHOULD NOT BE PIPED TO A PRESSURIZED LINE.

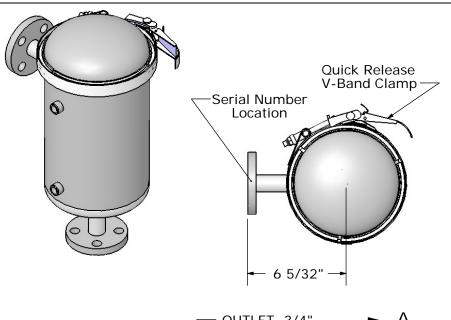
PART NUMBER	DESCRIPTION	ELECTRICAL
PDA	Pressure Differential Alarm Package (comes with mounting bracket to mount on strainer)	Comes with IIOV/I2VDC Power Supply
ATF-EA- I.5*	Automatic Timer Flush Package - (Threads on 1 ½" Flush Port) - For use on all Thompson Strainer models: MLS-2, MLS-3, MLS-4, MLS-6, MLS-8, MLS-10	Power from PDA Package or Comes with IIOV/I2VDC Power Supply
ATFR-2000	IIO V/I2VDC Wall Mount Power Supply (included with purchase of PDA and/or ATF-EA-1.5)	Plugs in 110V Wall Plug
PG-1/4-150	Pressure Gauges (O-150 PSI); (2) required per strainer	N/A

<sup>\*</sup>I" and 2" valve packages also available: I" valve part# ATF-EA-1.0; 2" valve part # ATF-EA-2.0





## Thompson SeaStrainer Sample Drawings



- Maximum Flow: 100 GPM (No minimum flow requirement)
   Maximum Pressure: 125 PSI (Higher pressure models are available)
- Maximum Temperature: 135 °F (Higher temperature models are available)
- Screen Surface Area 122 Sq. In.

#### MATERIALS:

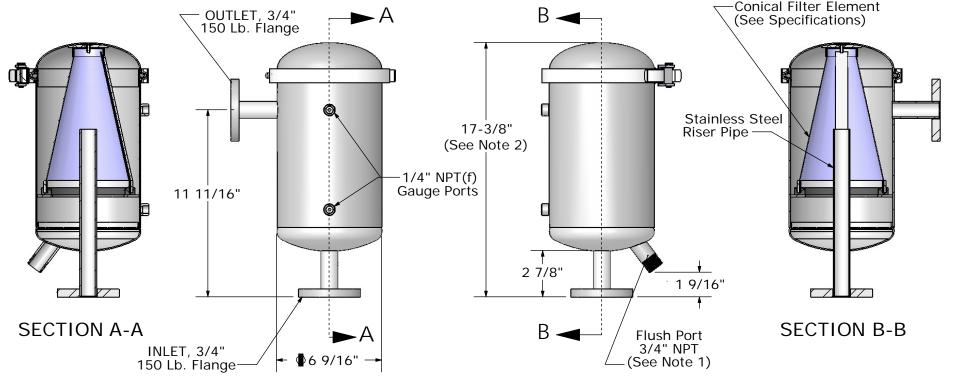
- Housing: 316 Stainless.- Gasket: EPDM Standard (Other Compounds Available)
- Screen Mesh: 316 Stainless.
- 5/64" Perforated Sheet Screen Backup: 316 Stainless.
- Clamp: 301, 302 or 304 Stainless.

#### **SCREEN OPTIONS:**

- Multiple screen mesh and perforated sheet sizes available. (See product catalog for samples)

#### NOTES:

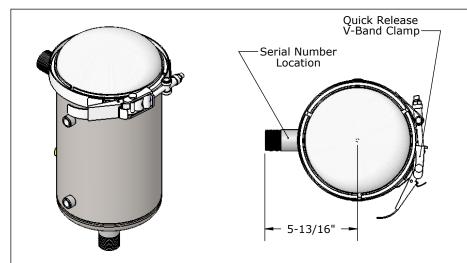
- 1- Dimensions are for informational purposes only and are subject to change.
- 2- 27" Overall height is required for filter element removal.



PRODUCT SPECIFICATION MILLER-LEAMAN INC. 800 Orange Ave. Daytona Beach FL 32114

11/6/07 DRAWN L.Brannan CHECKED ENG APPR. MKT APPR. SHEET 1 OF 1

Type 316 Thompson Strainer MLS-2-T316-MOD5 Tail Shaft Fwd Bearing Cooling Strainer



- Maximum Pressure: 125 PSI (Higher pressure models are available)
   Maximum Temperature: 135° F (Higher temperature models are available)
   Screen Surface Area 122 Sq. In.

#### **MATERIALS:**

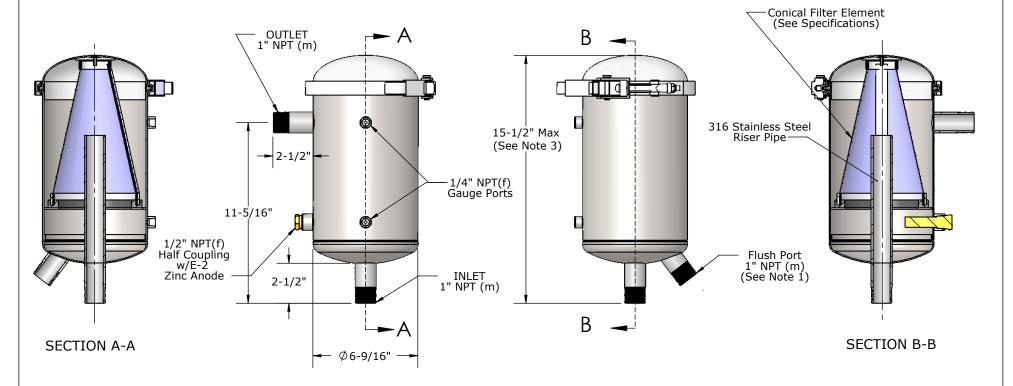
- Housing: 316 Stainless.
   Gasket: EPDM standard (other compounds available)
   Screen Mesh: 316 Stainless.
   Preforated Sheet Screen Backup: 316 Stainless
   Clamp: 301, 302 or 304 Stainless.

#### **SCREEN OPTIONS:**

Multiple screen mesh and perforated sheet sizes available. (See product catalog for samples)

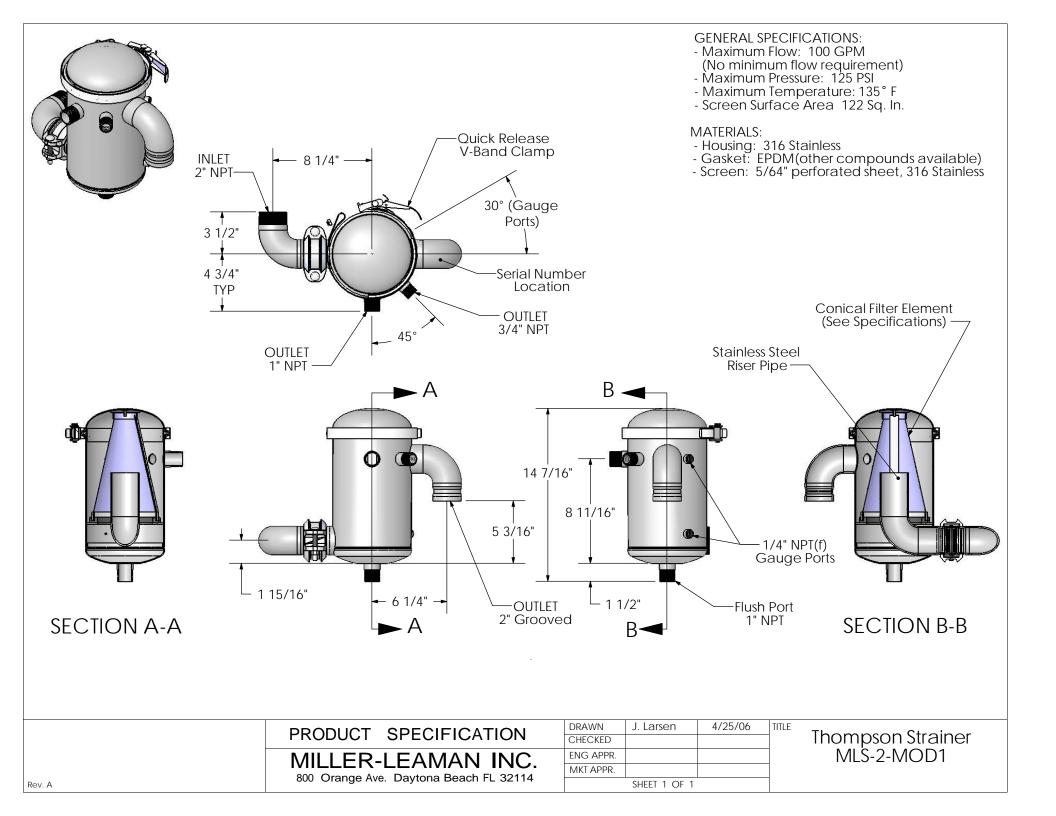
#### NOTES:

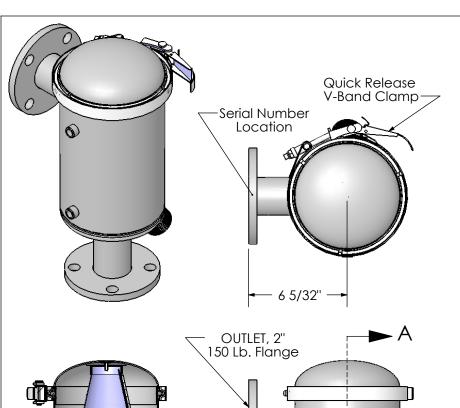
- 1- Flush Port is available in larger sizes.
   2- Dimensions are for informational purposes only and are subject to change.
   3- 25" Overall height is required for filter element removal.



Rev A

DDODUCT CRECTETCATION	DRAWN	L.Brannan	2/19/10	TYPE 216
PRODUCT SPECIFICATION				TYPE 316
MILLER-LEAMAN INC.	ENG APPR.			Thompson Strainer
WILLEN-LEAWAN INC.	MKT APPR.			
800 Orange Ave. Daytona Beach FL 32114		SHEET 1 OF 1		MLS-2-T316-MOD22





- Maximum Flow: 100 GPM (No minimum flow requirement)- Maximum Pressure: 125 PSI (Higher pressure models are available)
- Maximum Temperature: 135° F (Higher temperature models are available)
- Screen Surface Area 122 Sq. In.

#### **MATERIALS:**

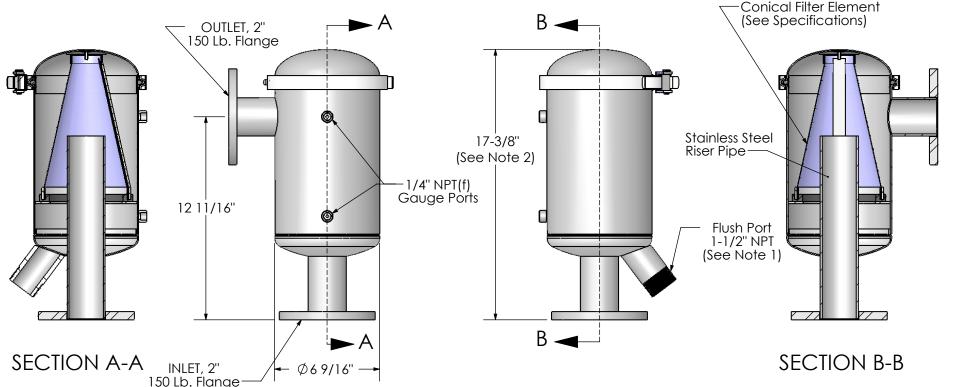
- Housing: 316 Stainless.- Gasket: EPDM standard (other compounds available)
- Screen: 5/64" Perforated, 316 Stainless.
- Clamp: 301, 302 or 304 Stainless.

#### **SCREEN OPTIONS:**

- Multiple screen mesh and perforated sheet sizes available. (See product catalog for samples)

#### **NOTES:**

- 1- Dimensions are for informational purposes only and are subject to change.
- 2-27" Overall height is required for filter element removal.

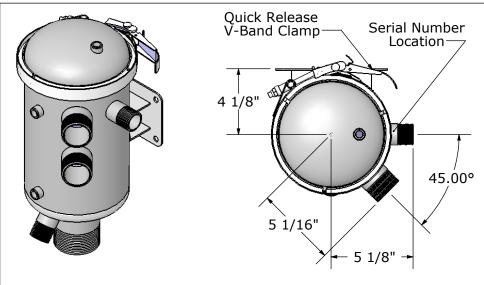


PRODUCT SPECIFICATION
MILLER-LEAMAN INC

800 Orange Ave. Daytona Beach FL 32114

DRAWN	J. Larsen	1/12/07	TI
CHECKED			
ENG APPR.			
MKT APPR.			
	SHEET 1 OF 1		

Custom TYPE 316 Thompson Strainer MLS-2-T316-MOD2



- Maximum Flow: 100 GPM (No minimum flow requirement)

Maximum Pressure: 125 PSI (Higher pressure models are available)
 Maximum Temperature: 135° F (Higher temperature models are available)
 Screen Surface Area 122 Sq. In.

#### **MATERIALS:**

Housing: 316 Stainless.Gasket: EPDM standard (other compounds available)

- Screen Mesh: 316 Stainless.

- 5/64 Preforated Sheet Screen Backup: 316 Stainless

- Clamp: 301, 302 or 304 Stainless.

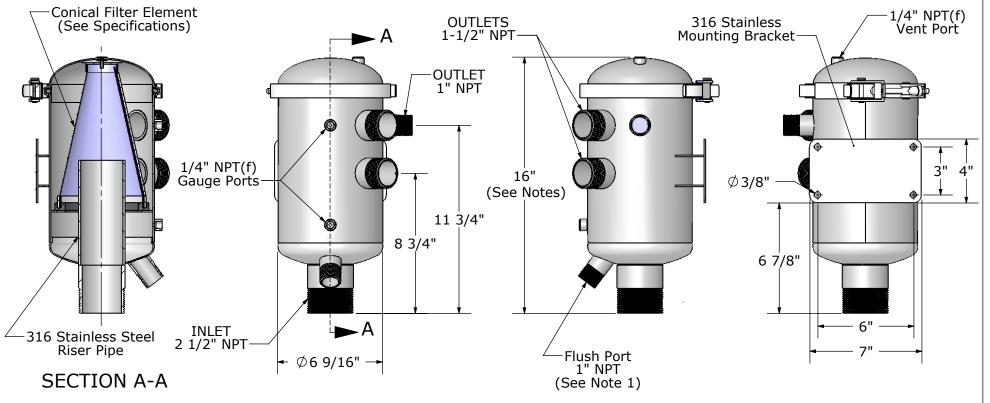
#### **SCREEN OPTIONS:**

- Multiple screen mesh and perforated sheet sizes available. (See product catalog for samples)

#### **NOTES:**

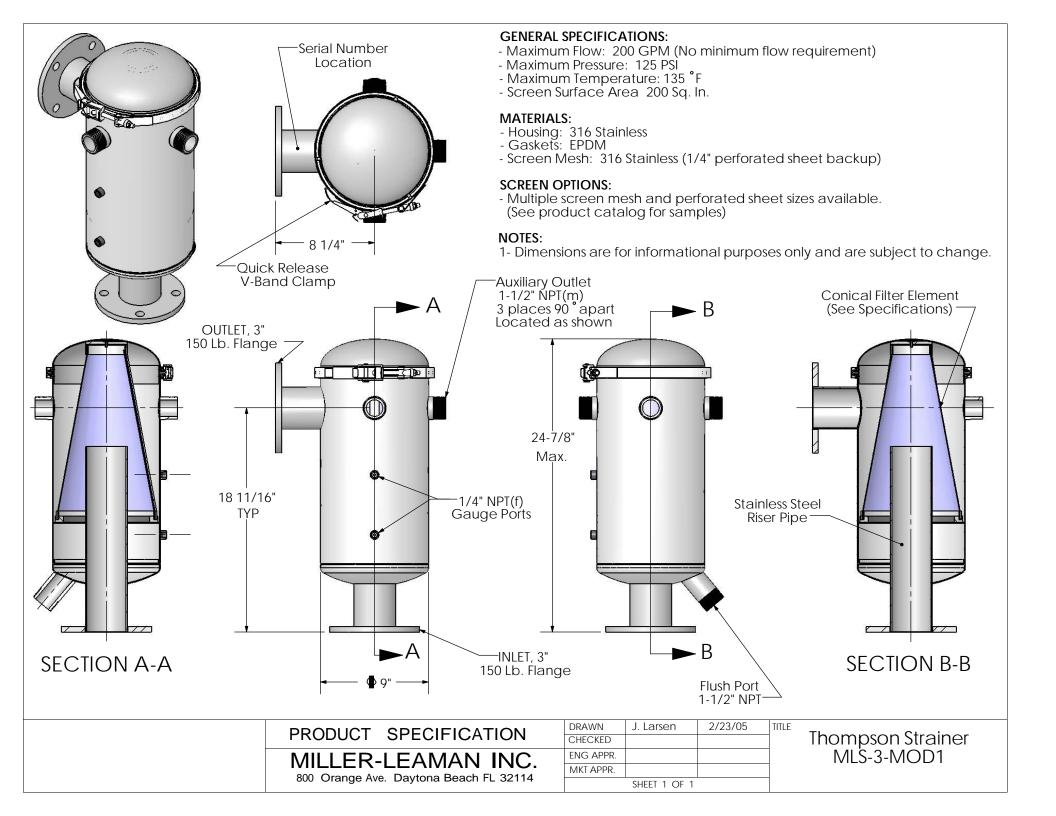
1- Flush Port is available in larger sizes.2- Dimensions are for informational purposes only and are subject to change.

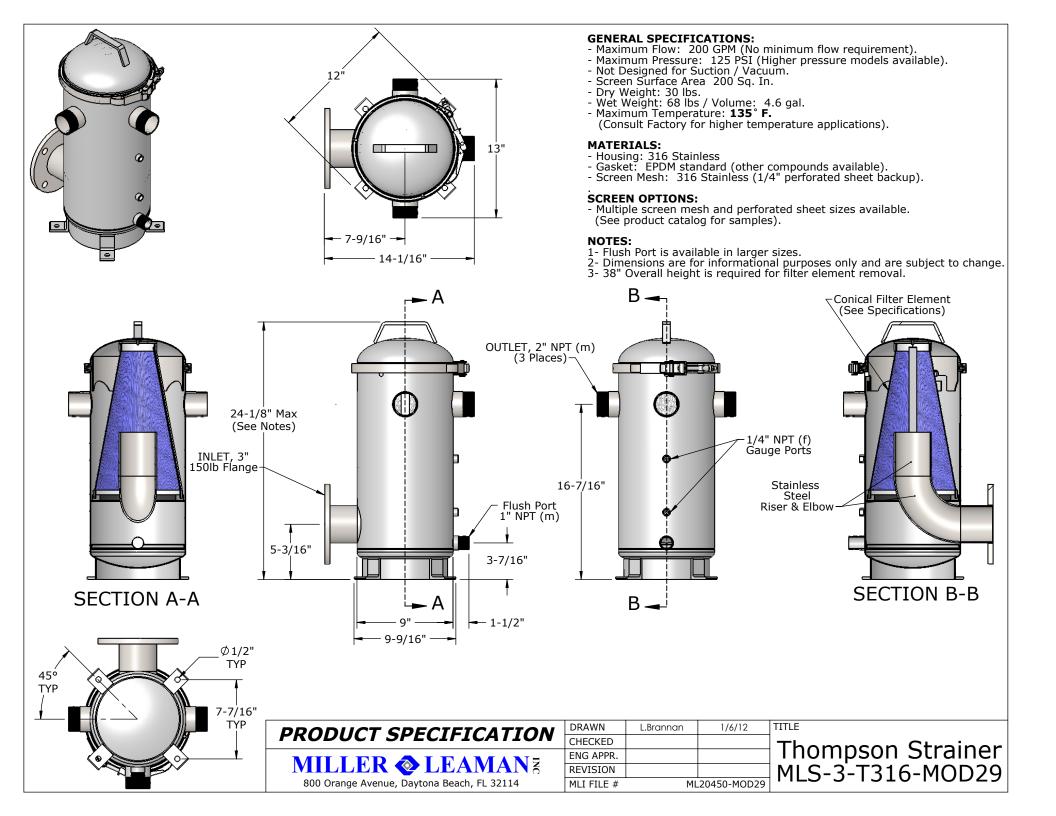
3- 26" Overall height is required for filter element removal.

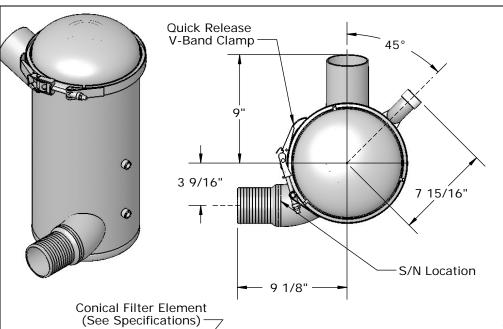


DDODLIGT CDECIFICATION	DRAWN	L.Brannan	11/20/07
PRODUCT SPECIFICATION	CHECKED		
	ENG APPR.		
MILLER-LEAMAN INC.	MKT APPR.		
800 Orange Ave. Daytona Beach FL 32114		SHEET 1 OF 1	

TYPE 316 - Custom 2" Thompson Strainer MLS-2-T316-MOD7







Rev A

#### **GENERAL SPECIFICATIONS:**

- Maximum Flow: 150 GPM (No minimum flow requirement)
- Maximum Pressure: 125 PSI (Higher pressure models are available).
   Maximum Temperature: 135 °F (Higher temperature models are
- avalable).
- Screen Surface Area 200 Sq. In.

#### MATERIALS:

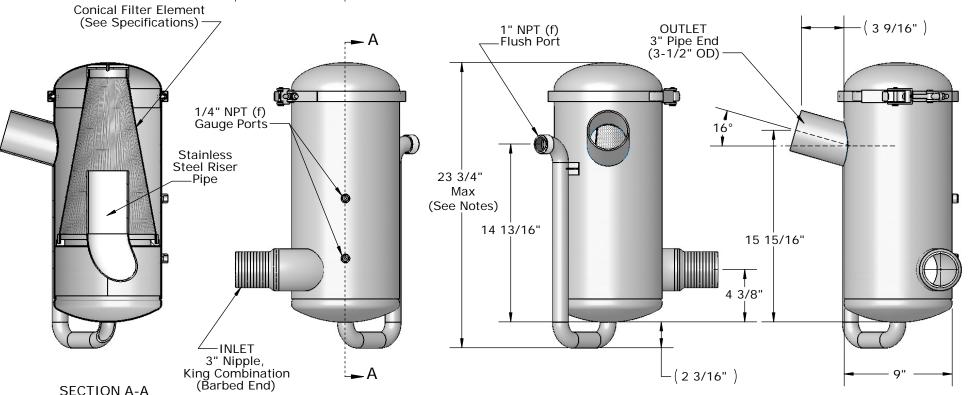
- Housing: 316 Stainless
- Gasket: EPDM standard (other compounds available)
   Screen: 5/64" Perforated, 316 Stainless.
- Clamp: 301, 302 or 304 Stainless.

#### SCREEN OPTIONS:

- Multiple screen mesh and perforated sheet sizes available. (See product catalog for samples)

#### NOTES:

- 1- Dimensions are for informational purposes only and are subject to change.
- 2- 37" Overall Height is required for filter element removal.

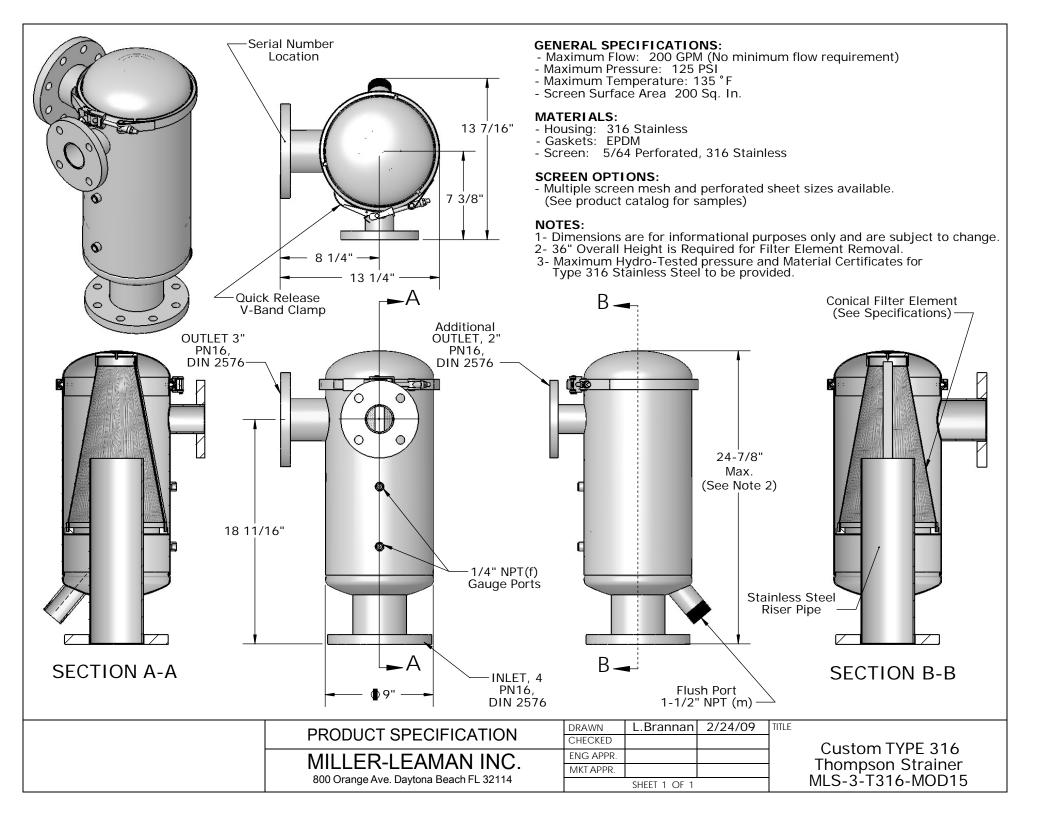


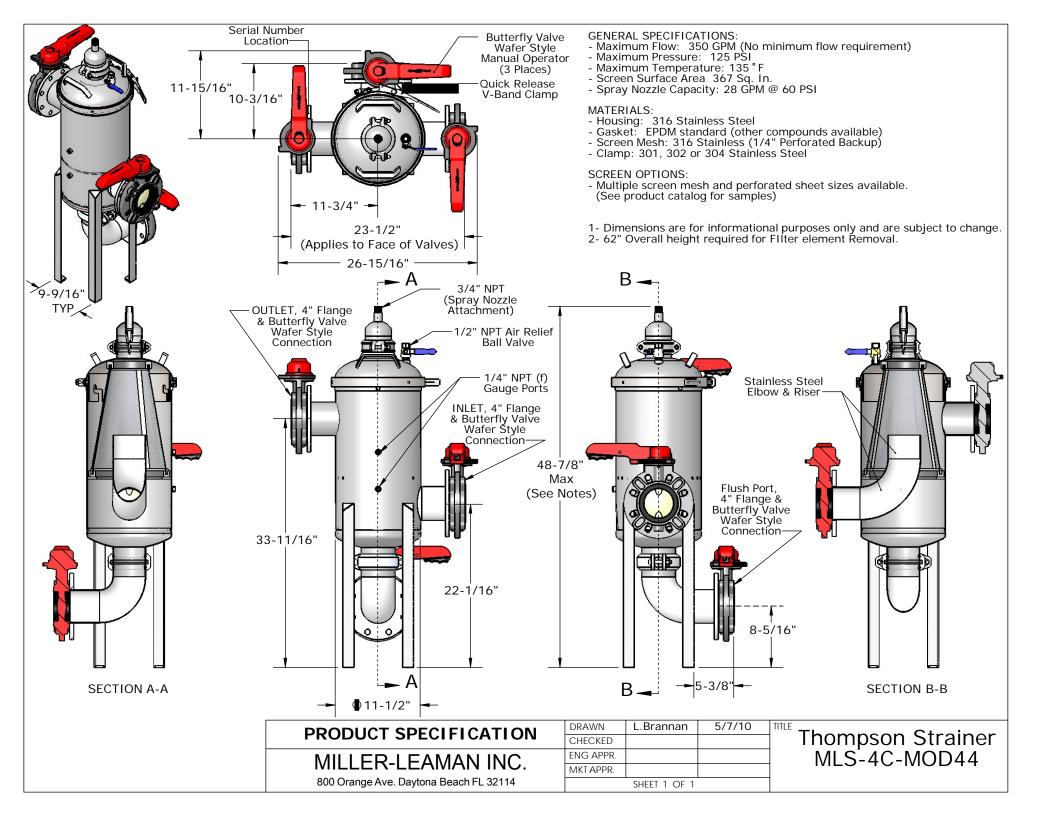
PRODUCT SPECIFICATION MILLER-LEAMAN INC.

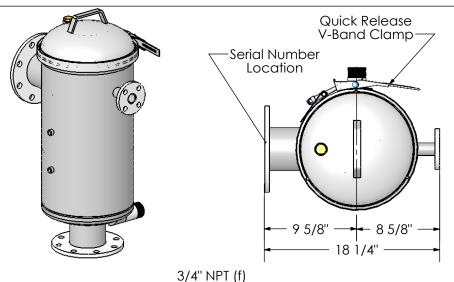
800 Orange Ave. Daytona Beach FL 32114

DRAWN L.Brannan 2-13-09 CHECKED ENG APPR. MKT APPR. SHEET 1 OF 1

Thompson Strainer MLS-3-T316-CADENZA B







- Maximum Flow: 350 GPM (No minimum flow requirement)
- Maximum Pressure: 125 PSÌ
- Maximum Temperature: 135° F
- Screen Surface Area 367 Sq. In.

#### **MATERIALS:**

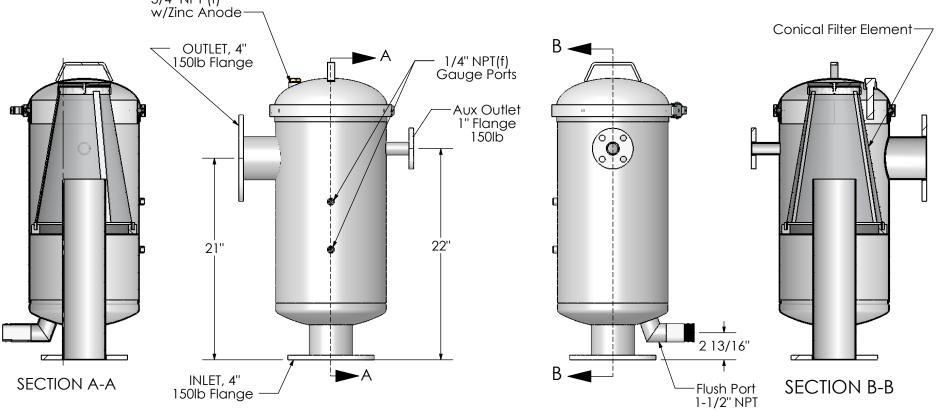
- Housing: 316 Stainless Steel
- Gasket: EPDM (other compounds available)
- Screen Mesh: 316 Stainless (1/4" perforated sheet backup)
- Clamp: 301, 302, or 304 Stainless

#### **SCREEN OPTIONS:**

- Multiple screen mesh and perforated sheet sizes available. (See product catalog for samples)

#### **NOTES:**

- 1- Dimensions are for informational purposes only and are subject to change.
- 2-45" overall height is required for filter element removal.

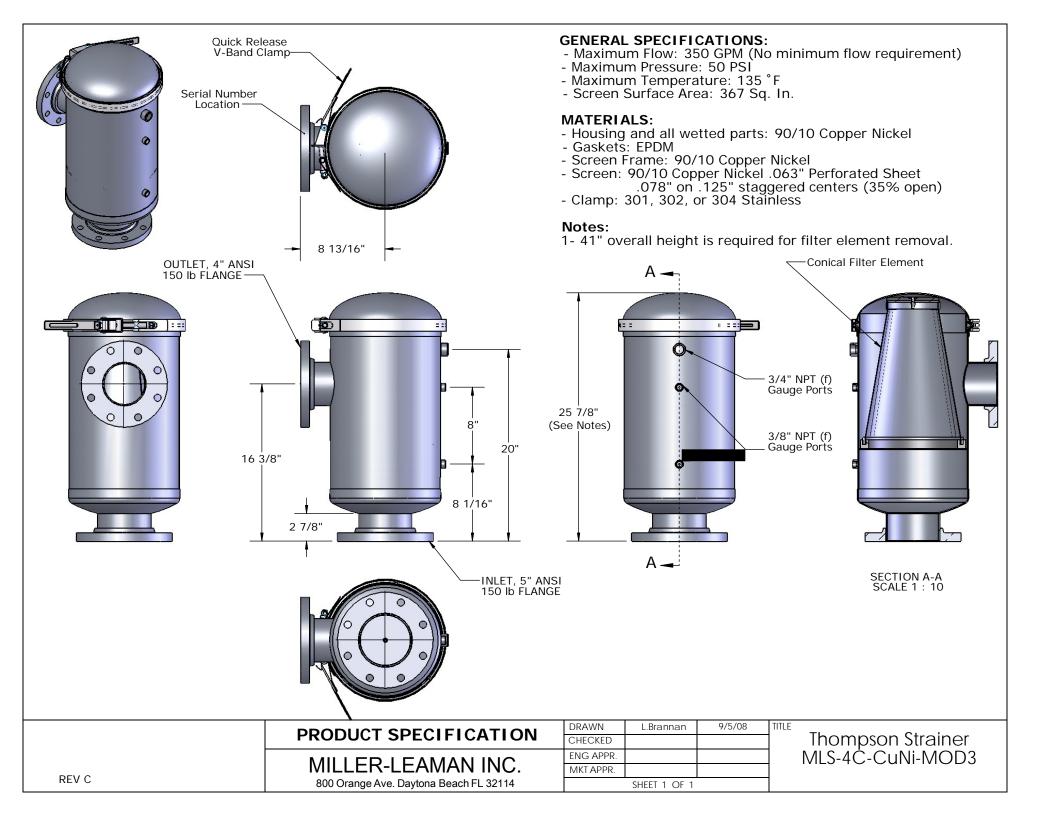


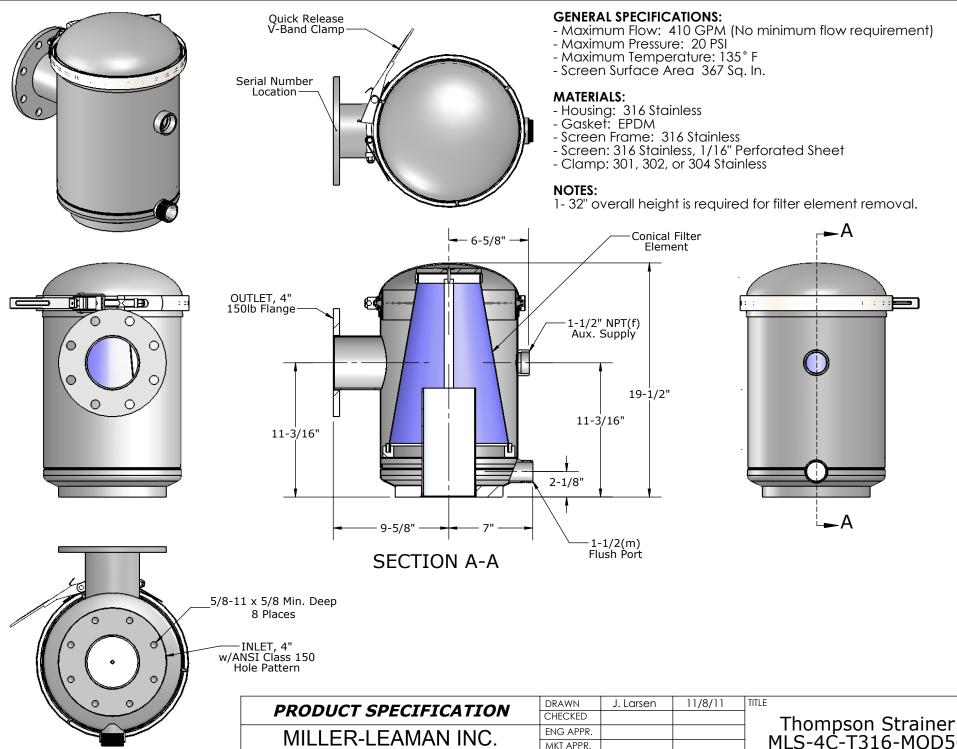
PRODUCT SPECIFICATION

MILLER-LEAMAN INC. 800 Orange Ave. Davtona Beach FL 32114

DRAWN	L.Brannan	10/25/07	-
CHECKED			
ENG APPR.			
MKT APPR.			
	SHEET 1 OF 1		

Type 316 Thompson Strainer MLS-4C-MOD17

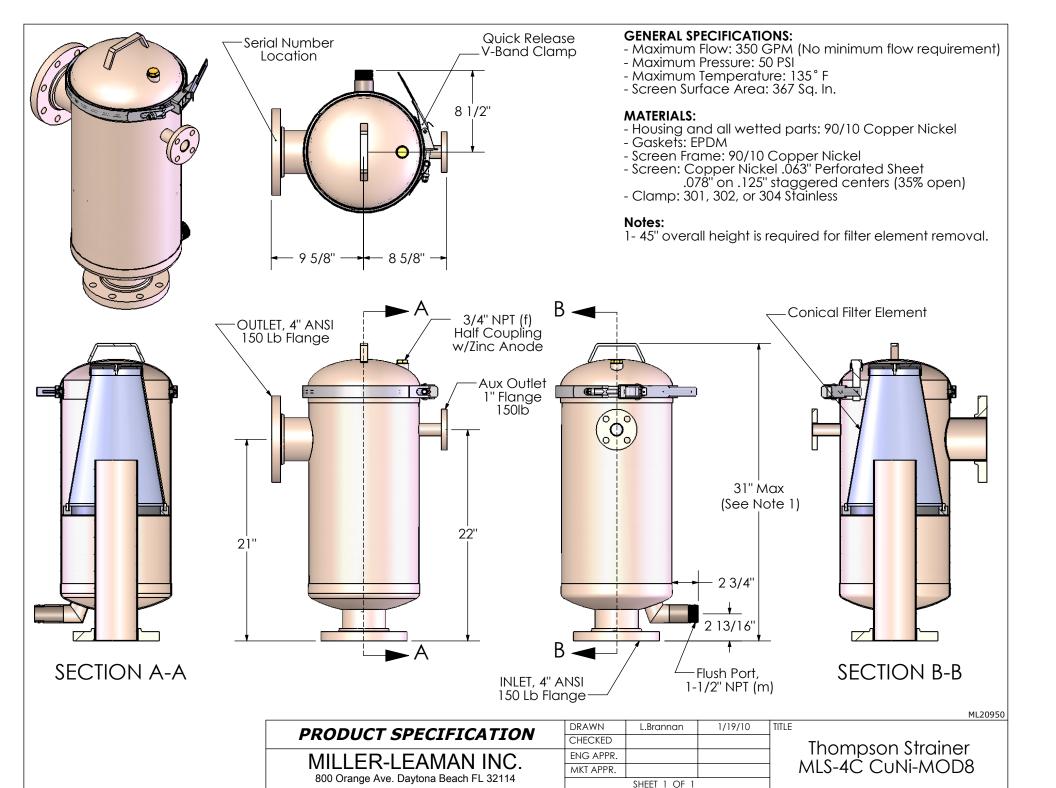


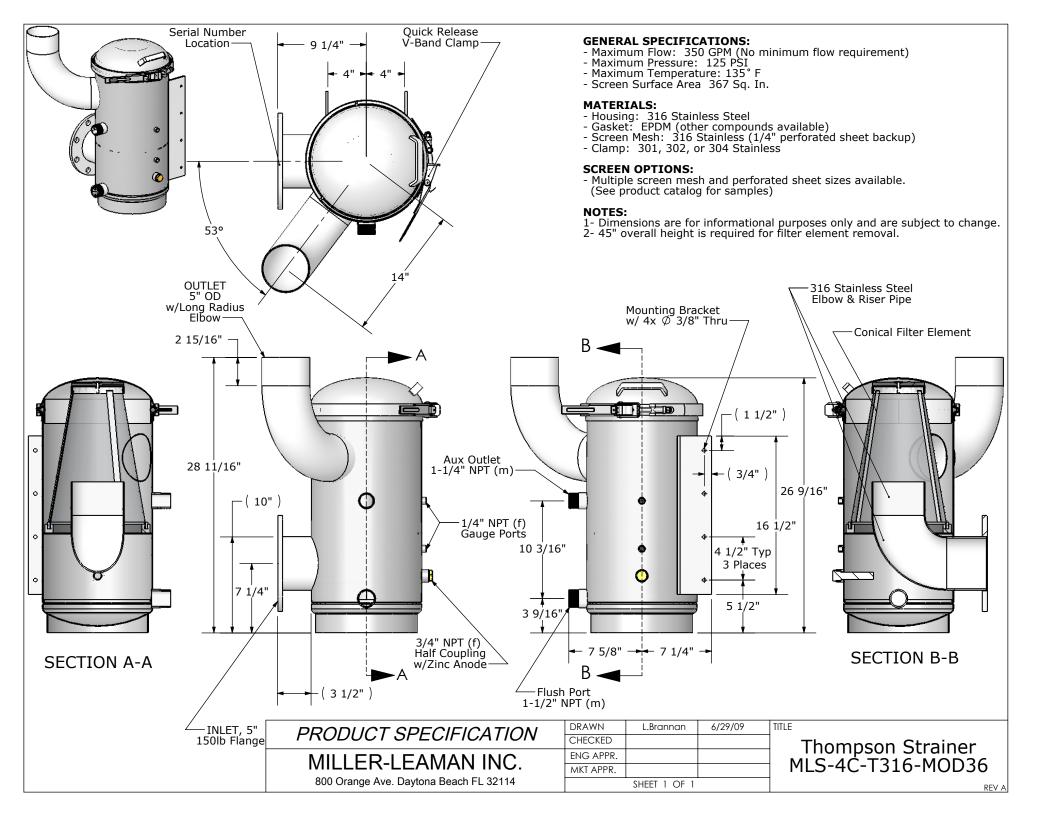


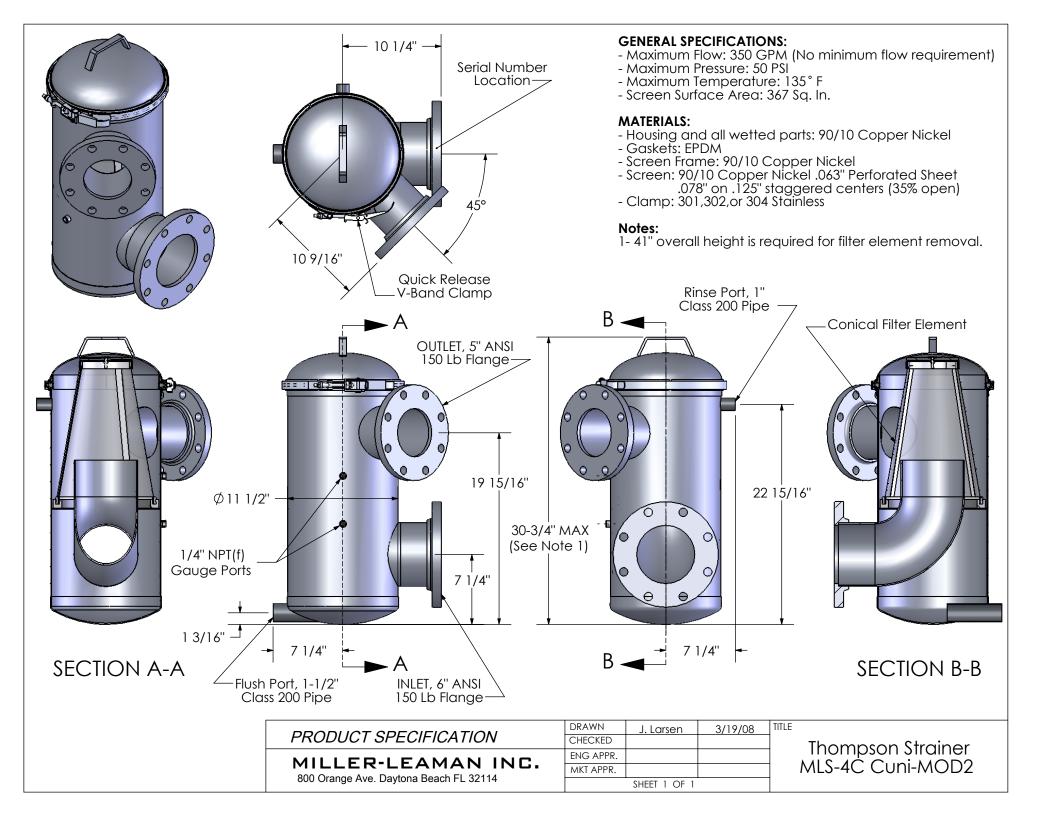
800 Orange Ave. Daytona Beach FL 32114

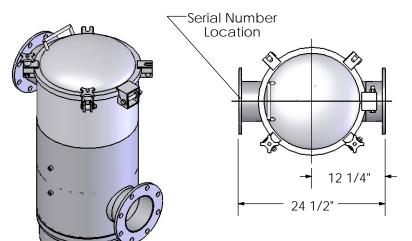
Thompson Strainer MLS-4C-T316-MOD56

SHEET 1 OF 1 Ref: ML20398-MOD56 Rev. -









- Maximum Flow: 750 GPM (No minimum flow requirement)
- Maximum Pressure: 57 PSI
- Screen Surface Area 745 Sq. In.

#### MATERIALS:

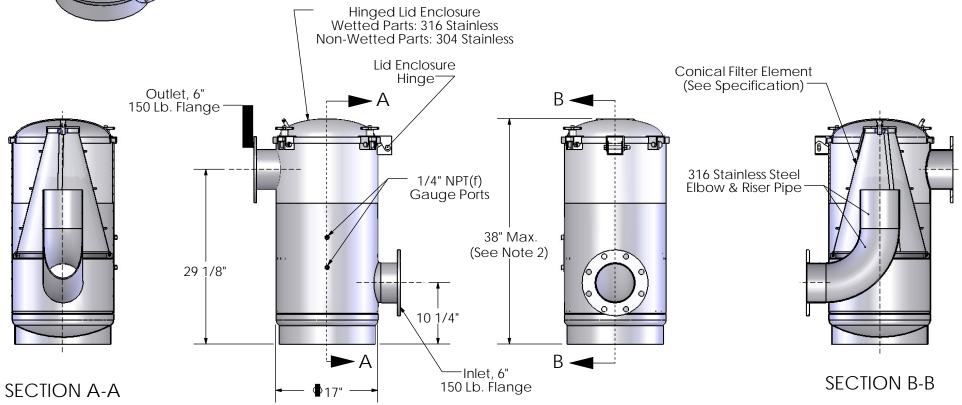
- Housing: 316 Stainless standard
- Gasket: EPDM standard (other compounds available) Screen Mesh: 5/64" perforated sheet, 316 Stainless

#### **SCREEN OPTIONS:**

- Multiple screen mesh and perforated sheet sizes available. (See product catalog for samples)

#### NOTES:

- 1- Dimensions are for informational purposes only and are subject to change.
- 2- 21" additional height required for screen removal.



PRODUCT SPECIFICATION

MILLER-LEAMAN INC. 800 Orange Ave. Daytona Beach FL 32114

DRAWN 5/22/07 J. Larsen CHECKED ENG APPR. MKT APPR. SHEET 1 OF 1

Type 316 Thompson Strainer MLS-6-MOD9

- Maximum Flow: 925 GPM

- Maximum Pressure: 50 PSI

- Maximum Temperature: 135° F - Dry Weight: Approx. 115 Lbs.

#### **MATERIALS**

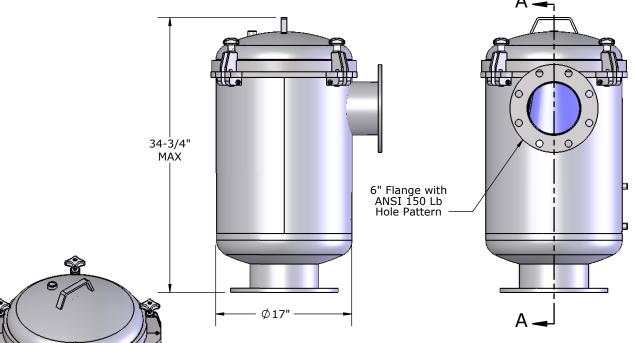
Housing: 316L StainlessGasket: EPDM

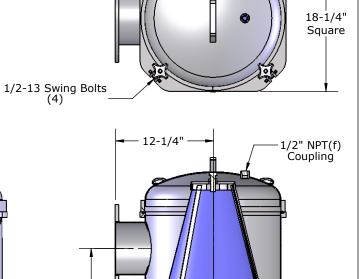
- Screen Frame: 316 Stainless

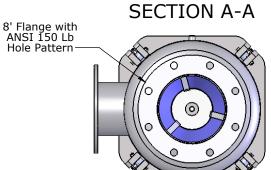
- Screen: 316 Stainless, - Swing Bolt Hardware: 300 Series Stainless

### **NOTES:**

- 51" Overall height is required for filter element removal.







23"

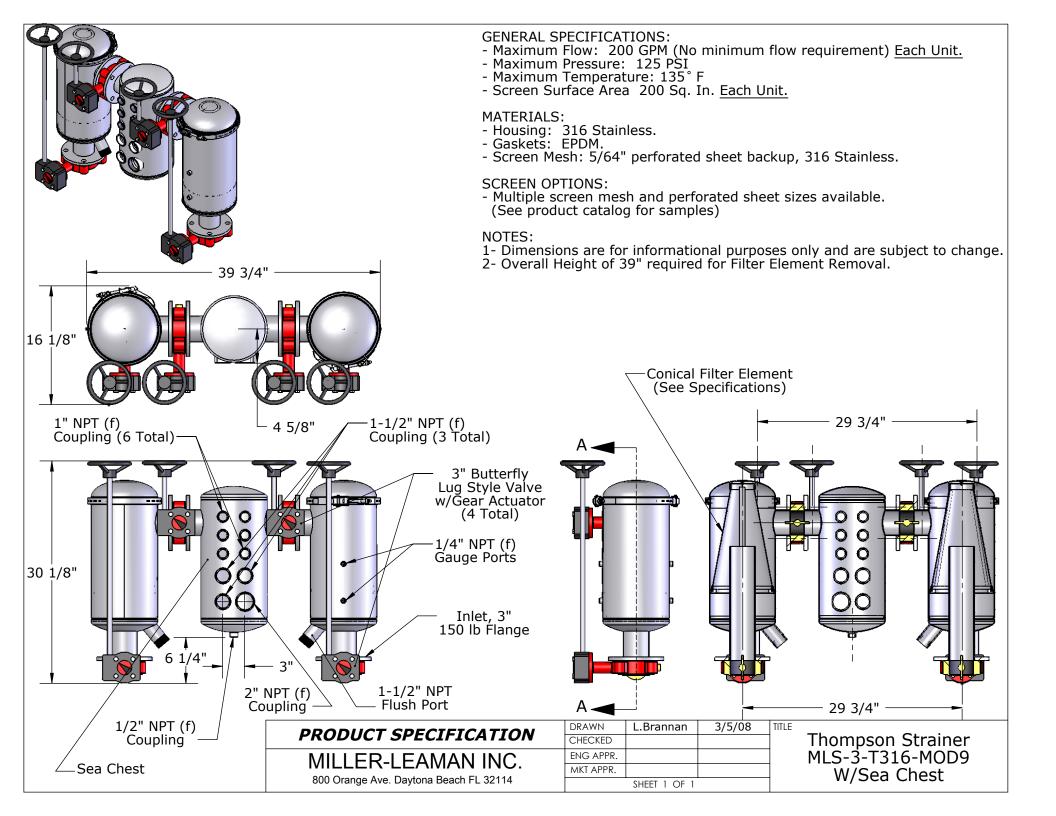
PRODUCT SPECIFICATION

MILLER  **LEAMAN E** 

800 Orange Ave. Daytona Beach FL 32114

DRAWN	J. Larsen	3/20/01	T
CHECKED			
ENG APPR.			
MKT APPR.			
Sheet of 1	Ref:ML21582-	02 Rev. A	

Type 316 Thompson Custom Strainer 8" Inlet/6" Outlet



## **Custom Basket Strainers And Duplex Strainers**

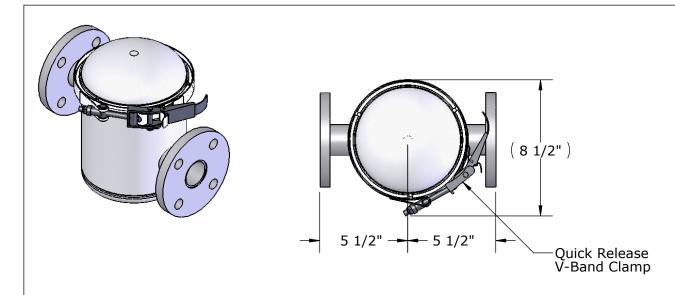


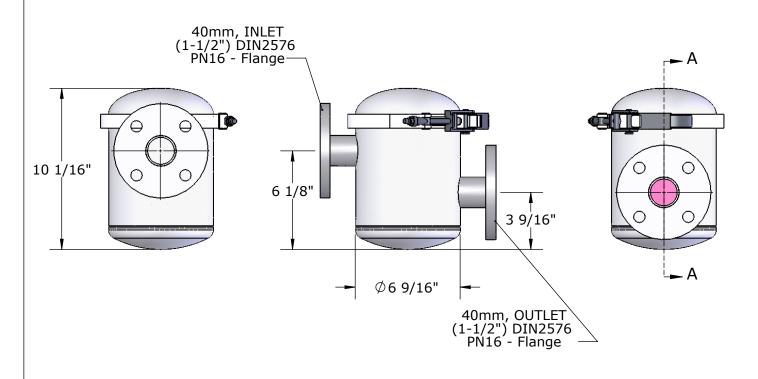
# Custom Basket Strainers And Duplex Strainers

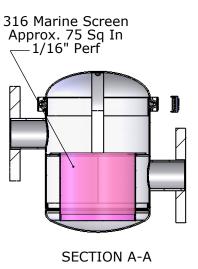








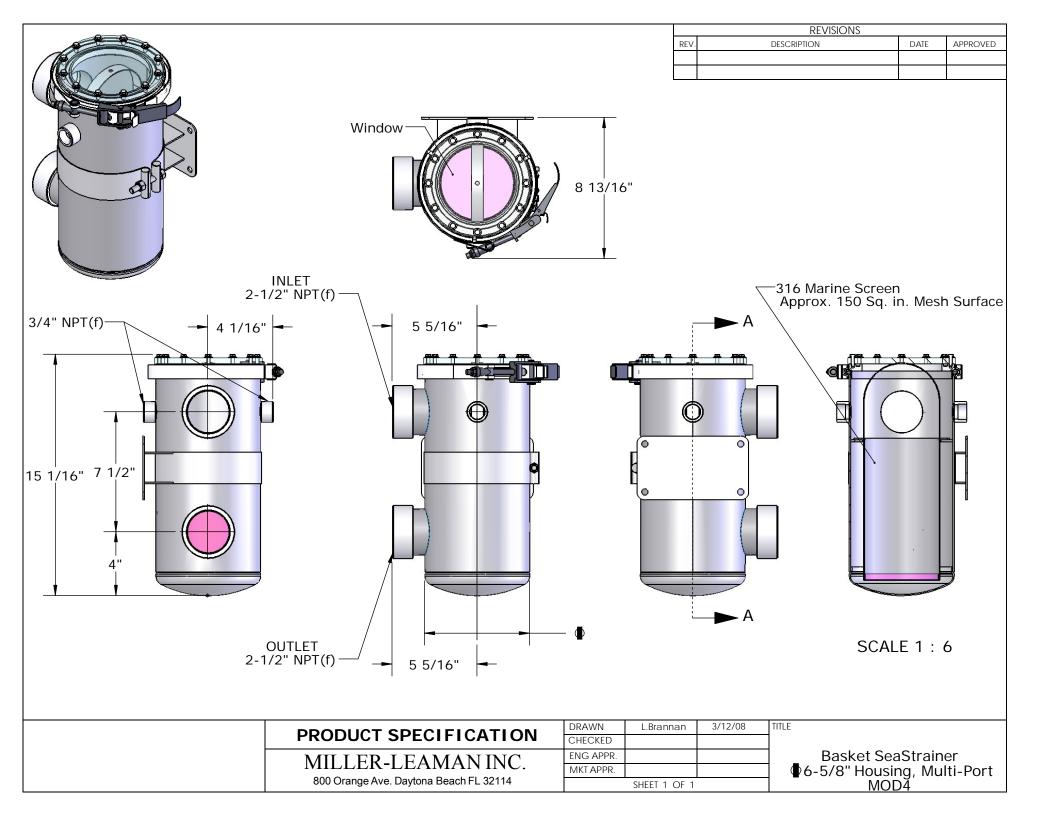


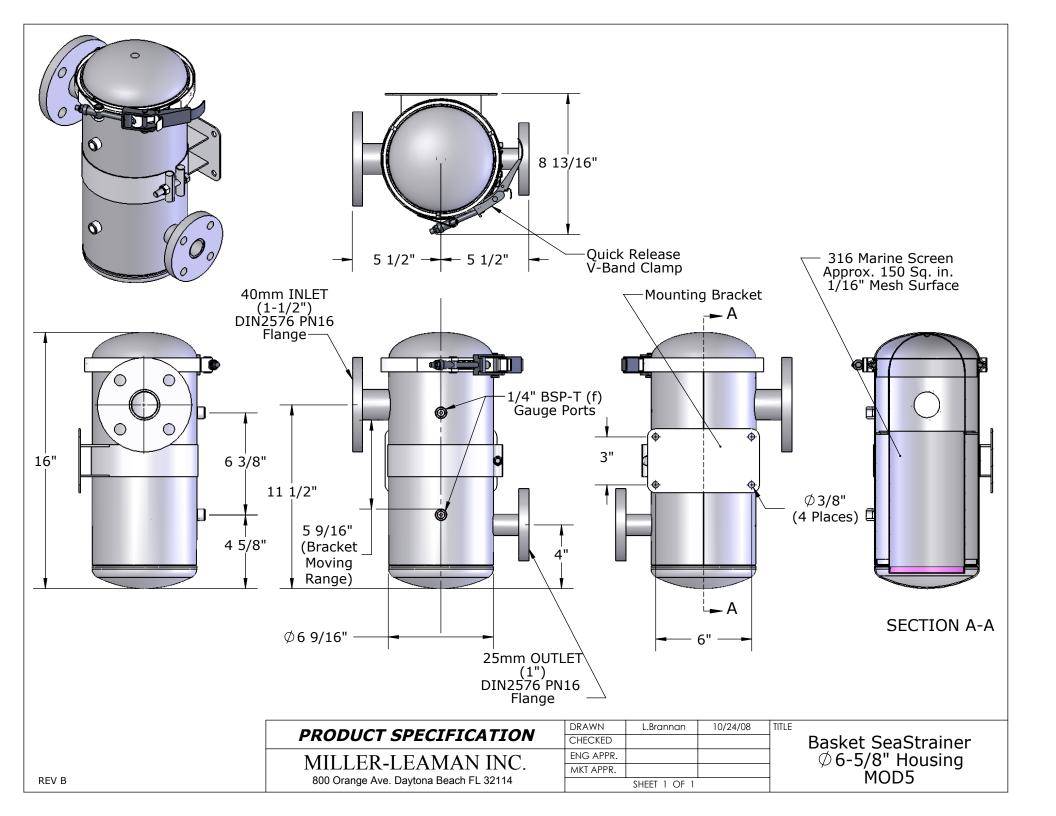


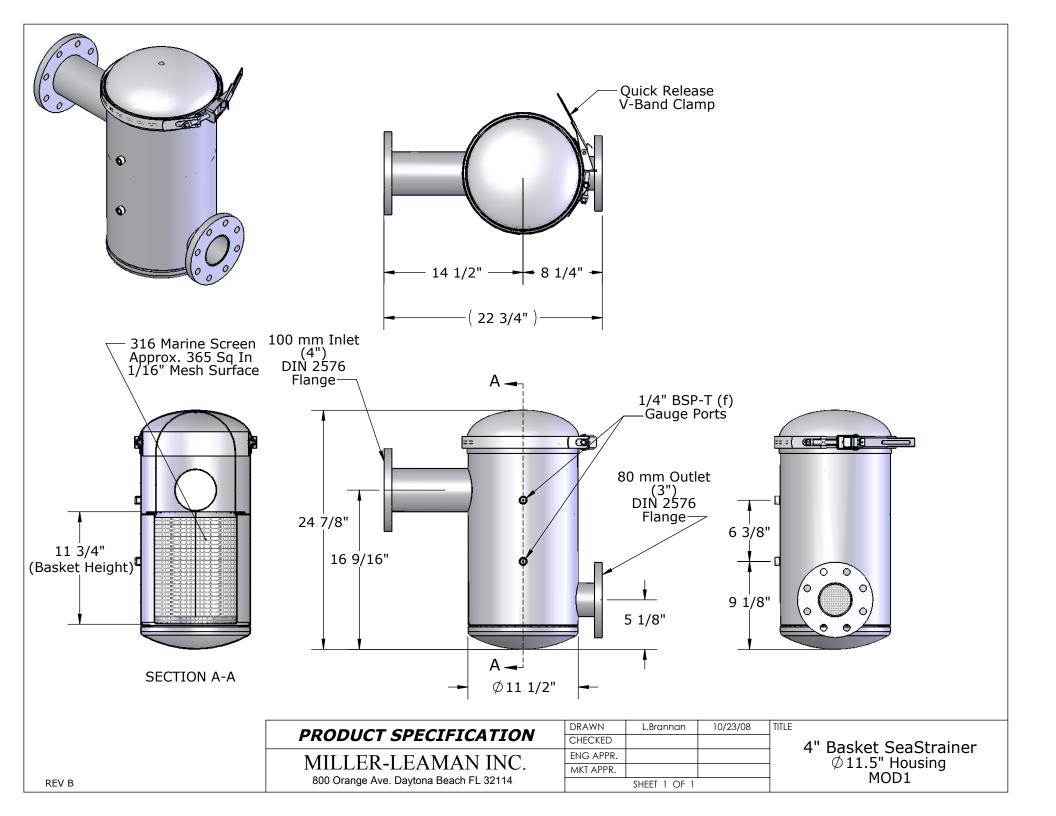
PRODUCT	SPECIFICATION
	T = 13 f 13 f = 13 f

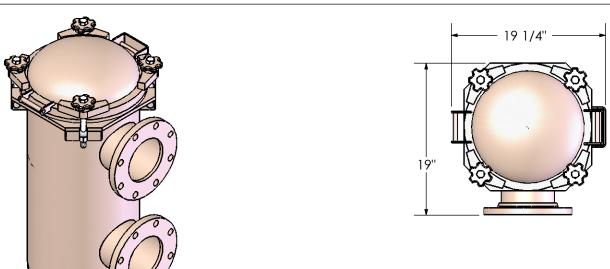
MILLER-LEAMAN INC. 800 Orange Ave. Daytona Beach FL 32114

DRAWN	L.Brannan	5/7/09	TITL
CHECKED			
ENG APPR.			]
MKT APPR.			]
	SHEET 1 OF 1		









PRODUCT SPECIFICATION

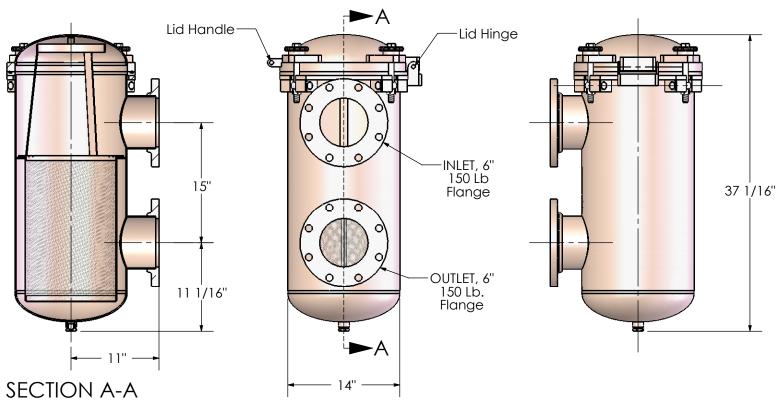
800 Orange Ave. Daytona Beach FL 32114

MILLER-LEAMAN INC.

## **GENERAL SPECIFICATIONS**

- Maximum Flow: 750 GPM Maximum Pressure 50 PSI

- Basket Surface Area: 700 Sq. In.
  Housing Material: 90/10 Copper Nickel
  Basket Material: 90/10 Copper
  Weight: 220 Lbs.



DRAWN

CHECKED

ENG APPR.

MKT APPR.

7/5/09

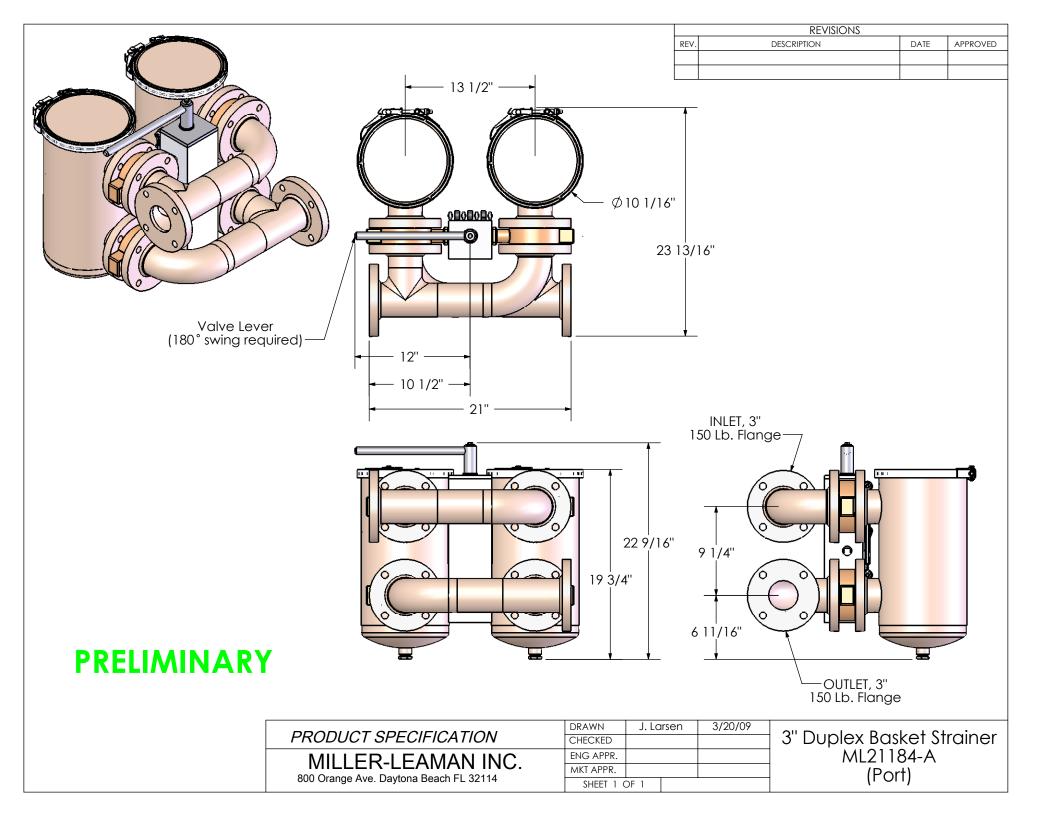
J. Larsen

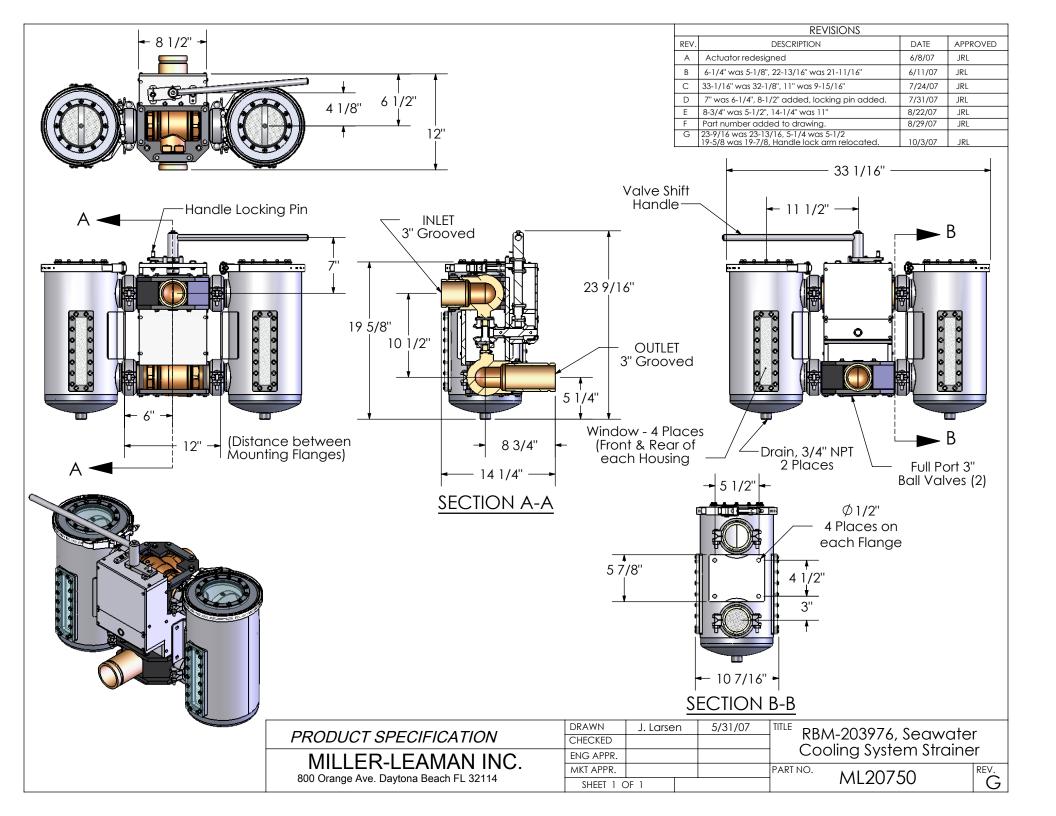
SHEET 1 OF 1

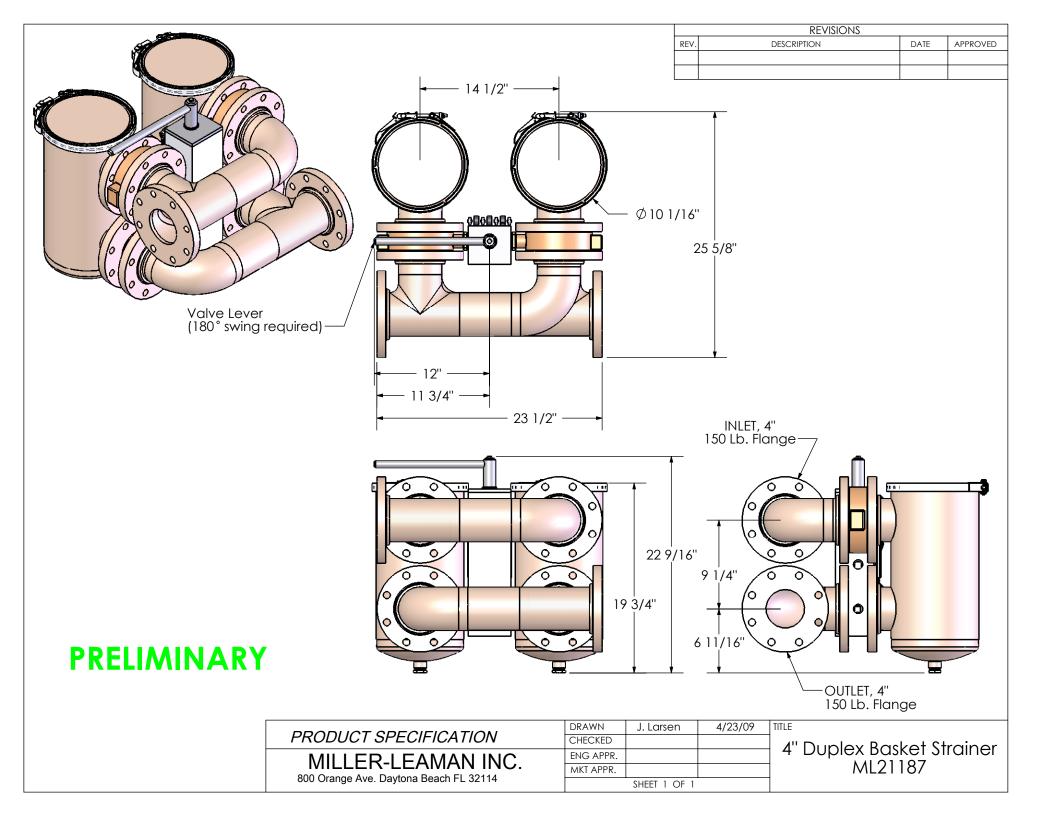
TITLE

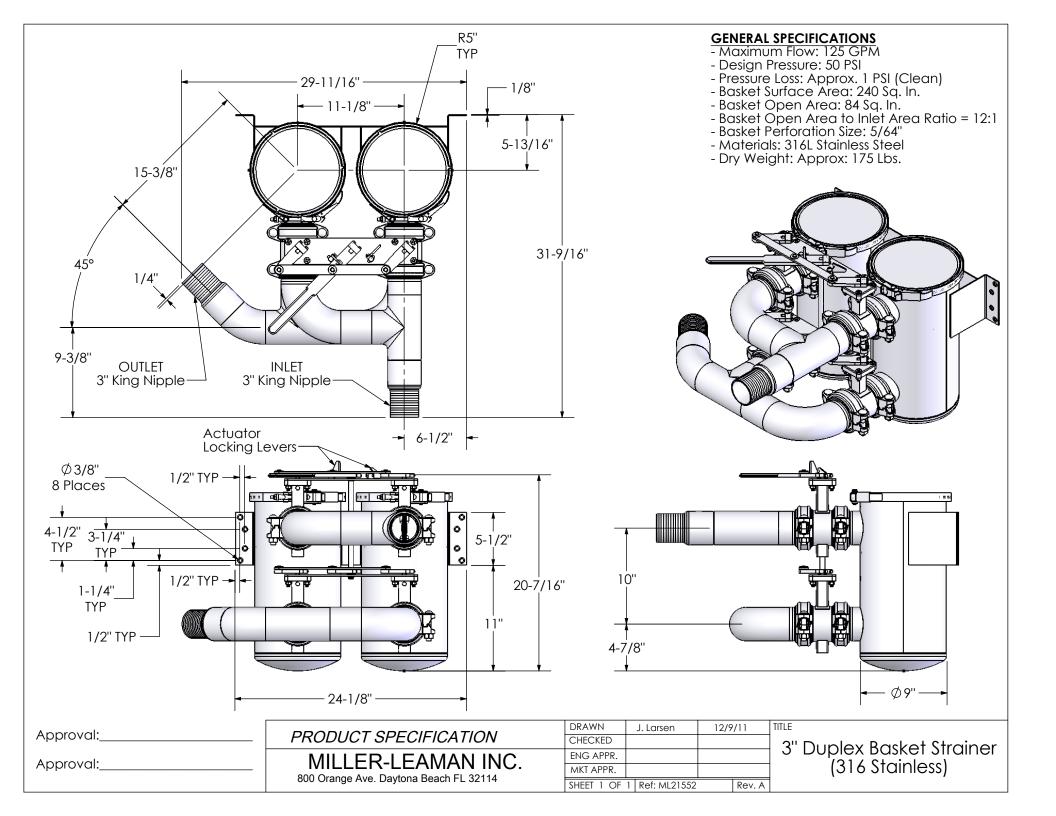
6" Basket Strainer

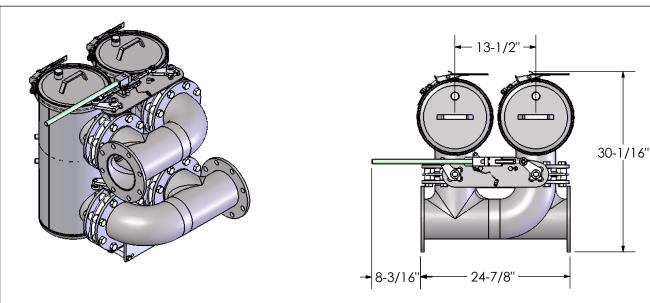
90/10 Copper Nickel







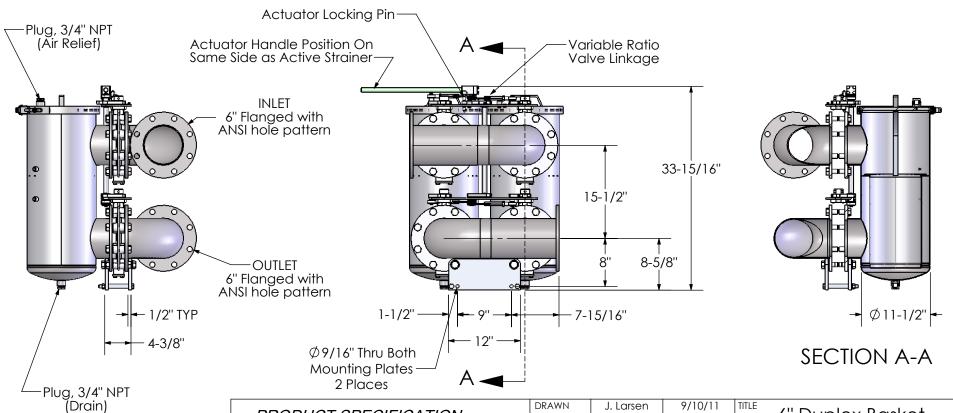




- Maximum Flow: 425 GPM
- Design Pressure: 50 PSI
- Pressure Loss: Approximately 1 PSI (Clean)
- Basket Surface Area: 436 Sq. In.
- Basket Open Area: 200 Sq In. Basket Open Area to Inlet Area Ratio = 7:1
- Basket Perforation Size: 5/64"
- Materials: 316L Stainless Steel
- Dry Weight: Approx: 400 Lb.

Approval:\_\_\_\_\_

Approval:\_\_\_\_\_



PRODUCT SPECIFICATION

800 Orange Ave. Daytona Beach FL 32114

MILLER-LEAMAN INC.

DRAWN

CHECKED

ENG APPR.

MKT APPR.

J. Larsen

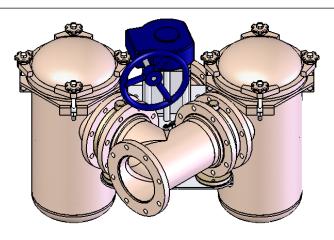
SHEET 1 OF 1 Ref: ML21524-A

9/10/11

Rev. D

6" Duplex Basket

Strainer, Port (ML21524-A)



- Maximum Flow: 1310 GPM

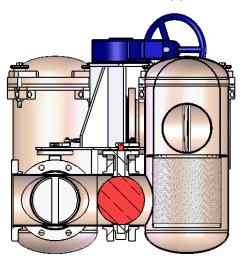
- Design Pressure: 50 PSI

- Test Pressure: 75 PSI

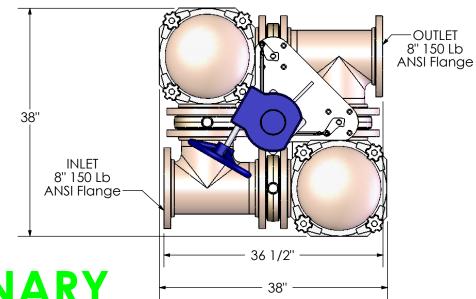
- Burst Pressure: 200 PSI

- Buist Flessure. 200 F31 - Temperature Range: 28-95° F - Basket Surface Area: 490 Sq. In. - Basket Perforation Size: .078"

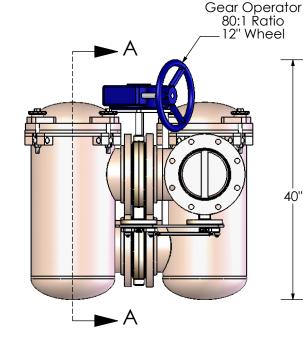
Basket Open Area: 173 Sq. In.
Housing Material: 90/10 Copper Nickel
Basket Material: 70/30 Copper Nickel

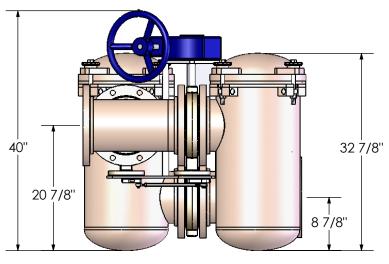


**SECTION A-A** 



**PRELIMINARY** 





TITLE

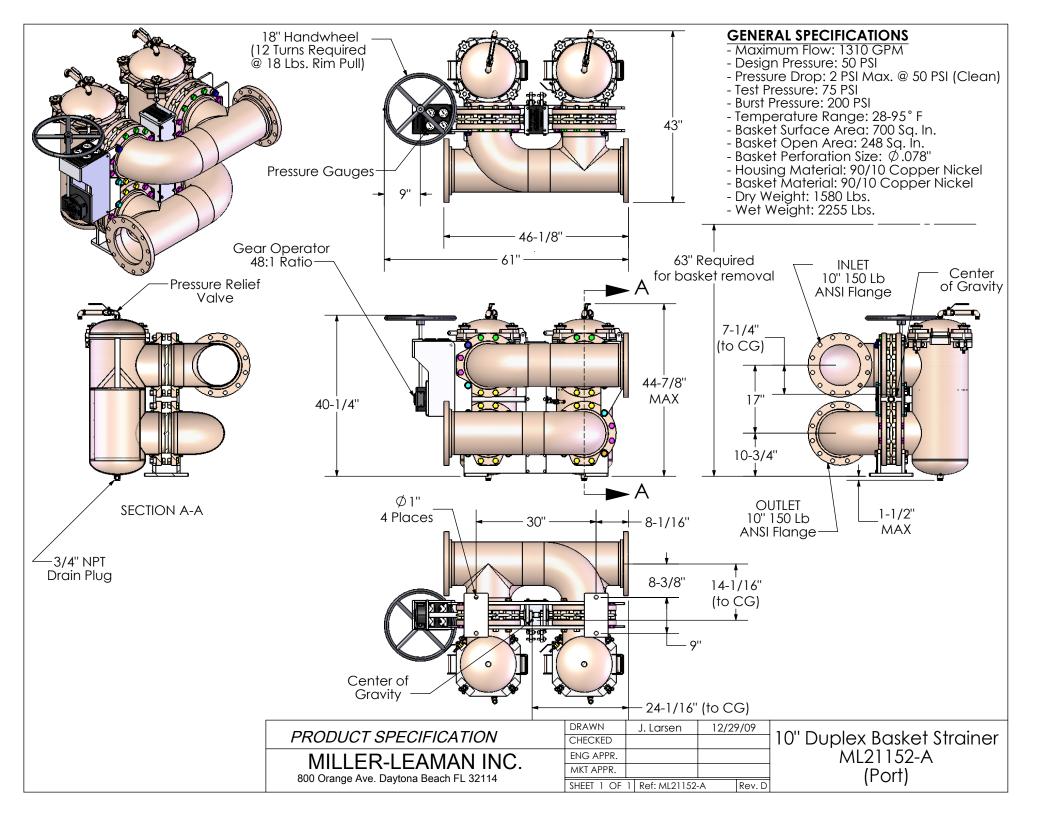
## PRODUCT SPECIFICATION

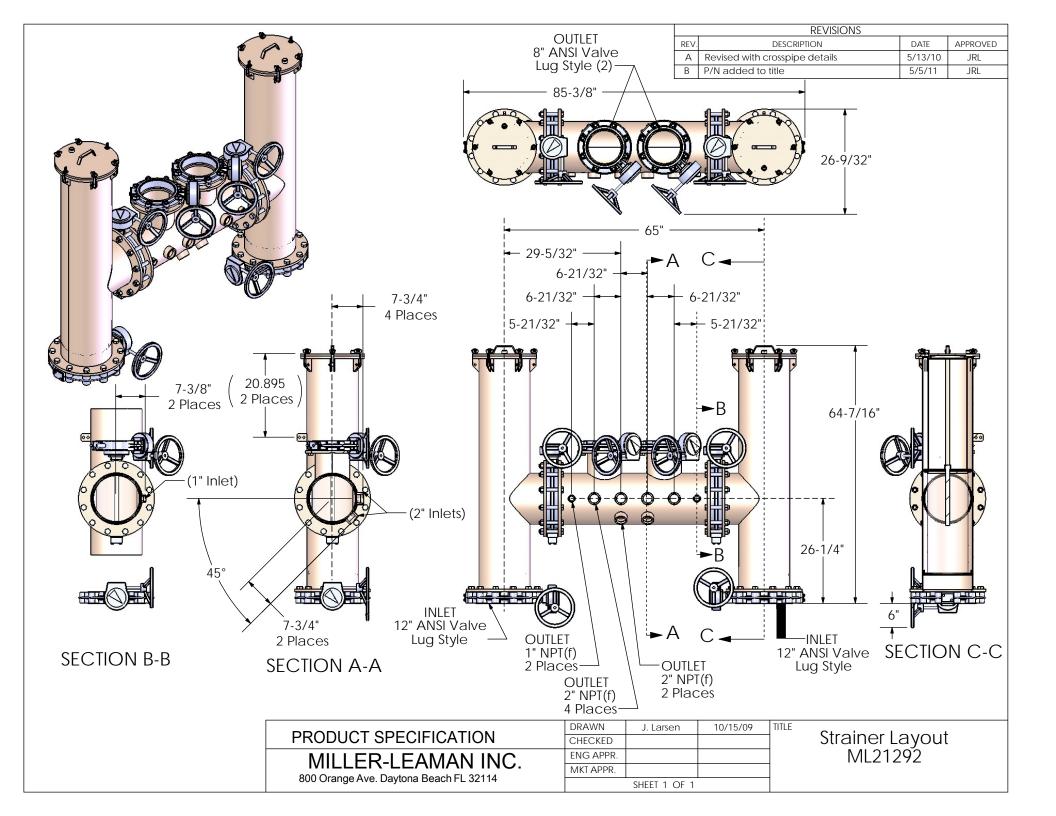
## MILLER-LEAMAN INC.

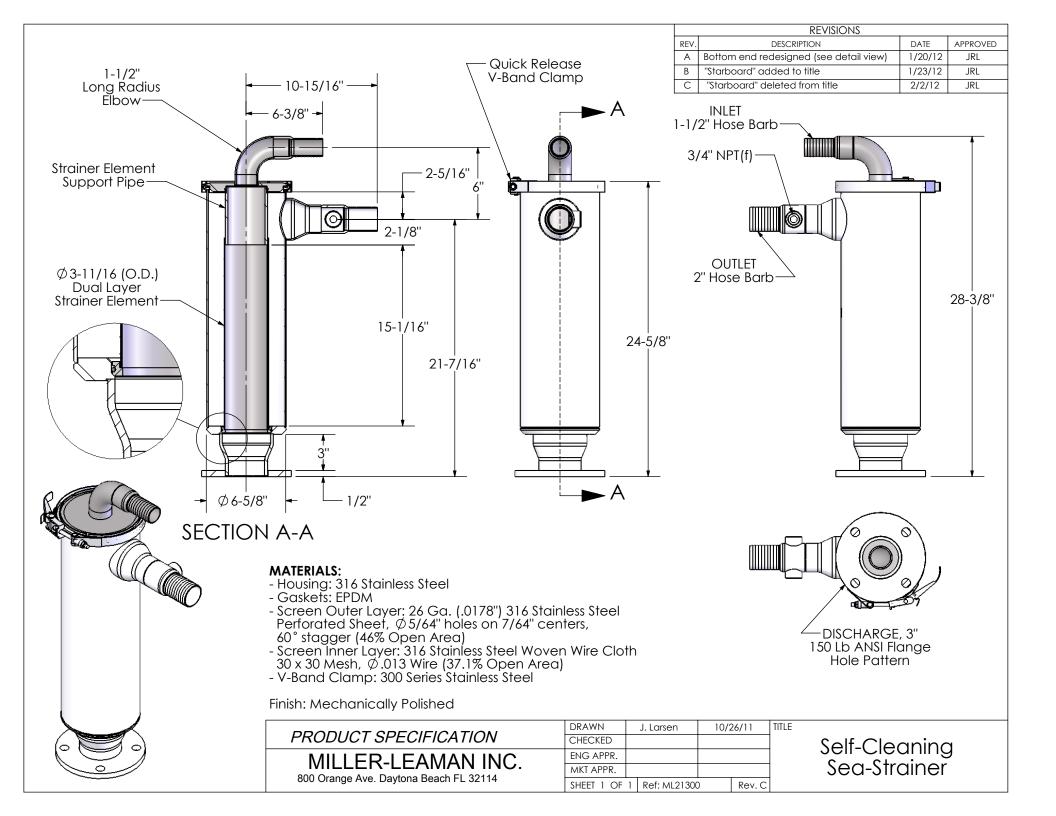
800 Orange Ave. Daytona Beach FL 32114

DRAWN	J. Larsen	12/18/08
CHECKED		
ENG APPR.		
MKT APPR.		
SHEET 1 OF 1		

8" Duplex Basket Strainer ML21144







# Helix Filters HD Series/HS Series









HD

Miller Leaman's Helix Disc filter models are available in three different sizes: 2", 2" Super and 3". The filters can be installed in any orientation; however, it is preferable to install them in the inverted position (3/4" flush port at bottom). This helps the filtration system work at it's optimum. As water enters the filter housing, a high velocity centrifugal action occurs, spiraling heavier particles (sediment, scale, etc.) away from the disc cartridge, down to the base of the filter. These accumulated particles are then flushed from the filter via the 3/4" flush port connection at the base of the filter (valve not included).

# THE BODY -The body contains one inlet and two outlets, enabling the filter to be installed at either 90 or 180-degrees. A threaded cap is supplied with the filter to terminate the outlet port not being used. Inlet/outlet connections are available in NPT or Victaulic. The body contains inlet and outlet pressure gauge ports (gauges not included) for monitoring the pressure differential across the filter element which determines when the disc cartridge needs to be removed for maintenance. THE CLOSURE -Manufactured in Type 316 stainless steel, the quick-release clamp assembly is strong and reliable. No tools are necessary to remove the clamp and filter cover when maintenance is required. THE DISC -The three-dimensional disc is ideal for

OUTLET

### THE LID

The lid is injection-molded, using an incredibly strong polyamide material. The centrifugal action, created by the Helix-Element, spirals heavier particles down to the base of the filter. The particles are then flushed, either manually or automatically, from the 3/4" flush port at the lowest point in the lid.

# UNIQUE FEATURES

- · Centrifugal cleaning action minimizes maintenance
- Large disc surface area, with three-dimensional depth
- · Particles can be flushed while filter is in operation
- Several color-coded disc options available
- · Durable, corrosion-resistant, injection-molded housing
- Easily removable, quick clamp lid assembly
- · Pressure gauge ports molded into housing

# HOW IT WORKS

variety of micron sizes.

filtering hard particles (such as sediment

and scale) and soft fibrous material (such as algae, bugs, cottonwood seed, etc.).

The color-coded discs are available in a

- FLUSH PORT
- 1. Dirty water enters the filter housing through the inlet connection.
- 2. As dirty water passes through the Helix-Element, the water starts to spin at high velocity.

  This centrifugal action spins the particles away from the disc media, minimizing manual cleaning frequency.
- **3.** As particles are spun down to the base of the filter, they are flushed via the 3/4" female threaded flush port connection.
- **4.** The dirty water passes from the outside to the inside of the discs. The grooves, molded into the surface of the three-dimensional discs, trap the remaining contaminants in the water.
- **5.** After passing through the discs, the filtered water flows upward and exits the filter through one of the outlets. The outlet not being used is terminated with a threaded cap.















## **TECHNICAL DATA**

# Flow Rates for a Single Filter Housing

2"/100 GPM Max.\*

2" Super/100 GPM Max.\*

3"/200 GPM Max.\*

Multiple pods are manifolded for higher flow rates

\* Maximum flow rates should be derated for high solids loading, particularly for finer disc media.

# **Pressure Rating**

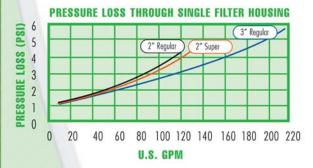
All units rated to 125 PSI

## **Temperature Rating**

All units rated to 140° F



Please contact your distributor about modular capabilities.



# Inlet/Outlet Configurations

2" and 3" models available with NPT and/or Victaulic inlet/outlet connections In-line and 90-degree configurations standard (Filter is supplied with a cap for outlet port not being used)

#### **Construction Materials**

Housing: Polyamide Discs: Polypropylene Gaskets: EPDM

Filter Pod Clamp: Stainless Steel (Type 316)

# Micron Options Available

200 Micron (80 Mesh) 100 Micron (150 Mesh) 130 Micron (120 Mesh) 50 Micron (250 Mesh)

# **Filter Components**

- A. BAND-CLAMP ASSEMBLY
- B. REMOVABLE FILTER LID
- C. FILTER BODY
- D. MICRON/MESH DATA PLATE
- E. OUTLET GAUGE PORT (GAUGE NOT INCLUDED)
- F. INLET GAUGE PORT (GAUGE NOT INCLUDED)
- G. FILTER DISC CARTRIDGE
- H. HELIX-ELEMENT
- I. O-RING SEAL
- J. CARTRIDGE COVER PLATE
- K. THREADED WING BOLT
- X. SEE TABLE BELOW
- Y. SEE TABLE BELOW
- Z. SEE TABLE BELOW



MODEL Number	MODEL Type	INLET/OUTLET Size & Type	FILTER SURFACE AREA (SQ. IN.)	FLUSH PORT Connection Size	MAXIMUM Flow (GPM)	MAXIMUM Pressure rating (PSI)	X (SE	Y E DIAGRAM ABO	Z VE)
HD -2NA-*	Regular	2"/NPT	186	3/4"	100	125 PSI	12 1/8"	24 1/8"	18"
HD -2SA-*	Super	2"/NPT	263	3/4"	100	125 PSI	12 1/8"	28 3/4"	22 15/16"
HD -3NA-*	Regular	3"/NPT	263	3/4"	200	125 PSI	13 1/4"	30"	22 15/16"
HD -2NW-*	Regular	2"/Victaulic	186	3/4"	100	125 PSI	12 1/8"	24 1/8"	18"
HD -2SW-*	Super	2"/Victaulic	263	3/4"	100	125 PSI	12 1/8"	28 3/4"	22 15/16"
HD -3NW-*	Regular	3"/Victaulic	263	3/4"	200	125 PSI	13 1/4"	30"	22 15/16"

<sup>\* 50, 100, 130,8 200</sup> micron options available. Please specify disc size when ordering. Example: HD-2SA-130 = 2" NPT Super with 130 - micron discs.

<sup>\*\*</sup> Disc cartridges for 2" regular models (HD-2NA and HD-2NW) and 2" super models (HD-2SA and HD-2SW) vary in size. The cartridge for the 2" regular models is 15.5" in height; The cartridge for the 2" super models is 20.5" in height. This means that the 2" super models have approximately 40% more surface area for filtration (186 sq. inches vs. 263 sq. inches).









Miller Leaman's Helix Screen filter models are available in three different sizes: 2", 2" Super and 3". The filters can be installed in any orientation; however, it is preferable to install them in the inverted position (3/4" flush port at bottom). This helps the filtration system work at it's optimum. As water enters the filter housing, a high velocity centrifugal action occurs, spiraling heavier particles (sediment, scale, etc.) away from the screen cartridge, down to the base of the filter. These accumulated particles are then flushed

from the filter via the 3/4" flush port connection at the base of the filter (valve not included).

INLET

#### THE BODY -

The body contains one inlet and two outlets, allowing the filter to be installed at either 90 or 180-degrees. A threaded cap is supplied with the filter to terminate the outlet port not being used. Inlet/outlet connections are available in NPT or Victaulic. The body contains inlet and outlet pressure gauge ports (gauges not included) for monitoring the pressure differential across the filter screen which determines when the screen cartridge needs to be removed for maintenance.

#### THE CLOSURE -

Manufactured in Type 316 stainless steel, the quick-release clamp assembly is strong and reliable. No tools are necessary to remove the clamp and filter cover when maintenance is required.

#### THE SCREEN -

Available with a variety of stainless steel screen sizes from coarse perforated material to a fine mesh. The two-dimensional screen filter is ideally suited for removal of hard, non-organic particles such as sand. Standard screen material is Type 316.

FLUSH PORT

#### THE LID

The lid is injection-molded, using an incredibly strong polyamide material. The centrifugal action, created by the Helix Element, spirals heavier particles down to the base of the filter. The particles are then flushed, either manually or automatically, from the 3/4" flush port at the lowest point in the lid.

## **UNIQUE FEATURES**

OUTLET

- · Centrifugal cleaning action minimizes maintenance
- · Large screen surface area with maximum open area
- · Particles can be flushed while filter is in operation
- Several Type 316 stainless steel mesh (and perforated) options available
- · Durable, corrosion-resistant, injection molded housing
- · Easily removable, quick clamp lid assembly
- Pressure gauge ports molded into housing

#### **HOW IT WORKS**

- 1. Dirty water enters the filter housing through the inlet connection.
- 2. As dirty water passes through the Helix-Element, the water starts to spin at high velocity.

  This centrifugal action spins the particles away from the screen, minimizing manual cleaning frequency.
- **3.** As particles are spun down to the base of the filter, they are flushed via the 3/4" female threaded flush port connection.
- **4.** The dirty water passes from the outside to the inside of the stainless steel screen. The screen captures the remaining light and fibrous contaminants from the water.
- **5.** After passing through the screen, the filtered water flows upward and exits the filter through one of the outlets. The outlet not being used is terminated with a threaded cap.













# **TECHNICAL DATA**

# Flow Rates for a Single Filter Housing

2"/100 GPM Max.\*

2" Super/100 GPM Max.\* 3"/200 GPM Max.\*

Multiple pods are manifolded for higher flow rates

Maximum flow rates should be derated for high solids loading, particularly for finer mesh sizes.

# **Pressure Rating**

All units rated to 125 PSI

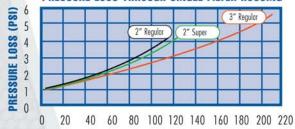
## **Temperature Rating**

All units rated to 140° F



Please contact your distributor about modular capabilities.

#### PRESSURE LOSS THROUGH SINGLE FILTER HOUSING



U.S. GPM

000000000000000

# Inlet/Outlet Configurations

2" and 3" models available with NPT and/or Victaulic inlet/outlet connections In-line and 90 degree configurations standard (Filter is supplied with a cap for outlet port not being used)

#### **Construction Materials**

Housing: Polyamide

Screen: Stainless Steel (Type 316)

Gaskets: EPDM

Filter Pod Clamp: Stainless Steel (Type 316)

#### Screen Sizes Available

16, 30, 40, 50, 60, 80, 100, 120, 150, 200 1/4" perforated, 1/8" perforated, 5/64" perforated, 1/16" perforated (Other sizes available by special order)

# **Filter Components**

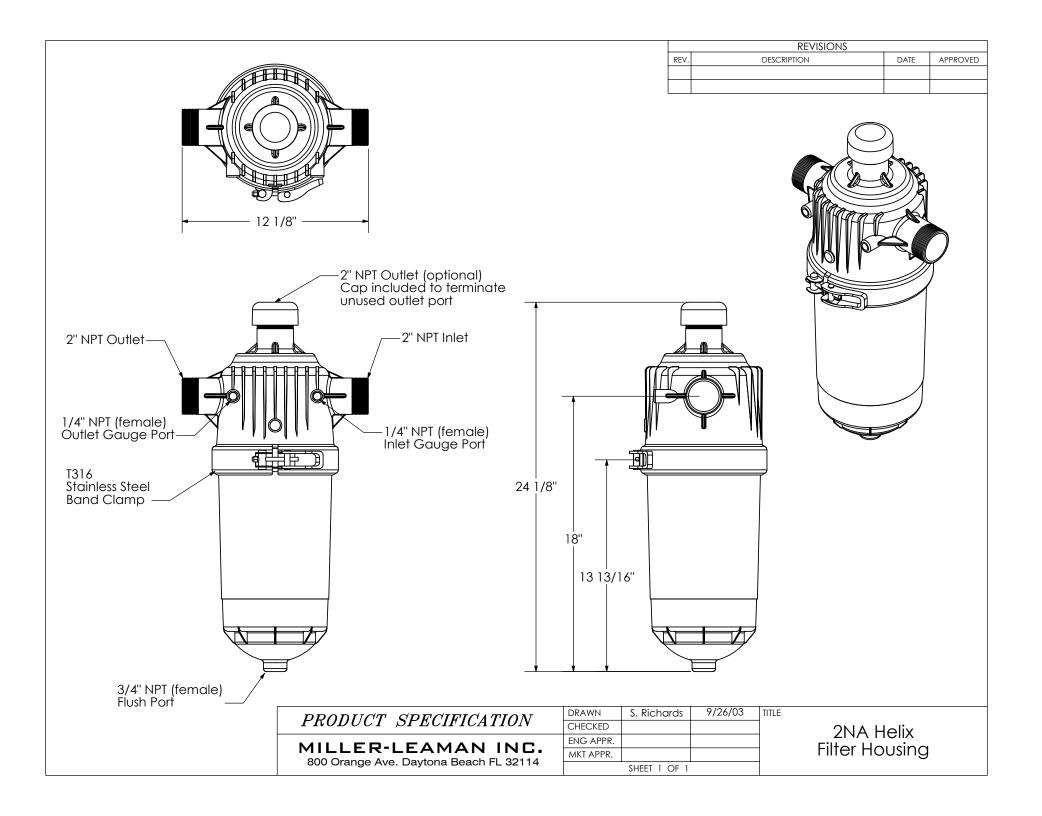
- A. BAND-CLAMP ASSEMBLY
- B. REMOVABLE FILTER LID
- C. FILTER BODY
- D. MESH/MICRON DATA PLATE
- E. OUTLET GAUGE PORT (GAUGE NOT INCLUDED))
- F. INLET GAUGE PORT (GAUGE NOT INCLUDED)
- G. FILTER SCREEN CARTRIDGE
- H. HELIX-ELEMENT
- I. O-RING SEAL
- J. CARTRIDGE COVER PLATE
- K. THREADED WING BOLT
- X. SEE TABLE BELOW
- Y. SEE TABLE BELOW
- Z. SEE TABLE BELOW

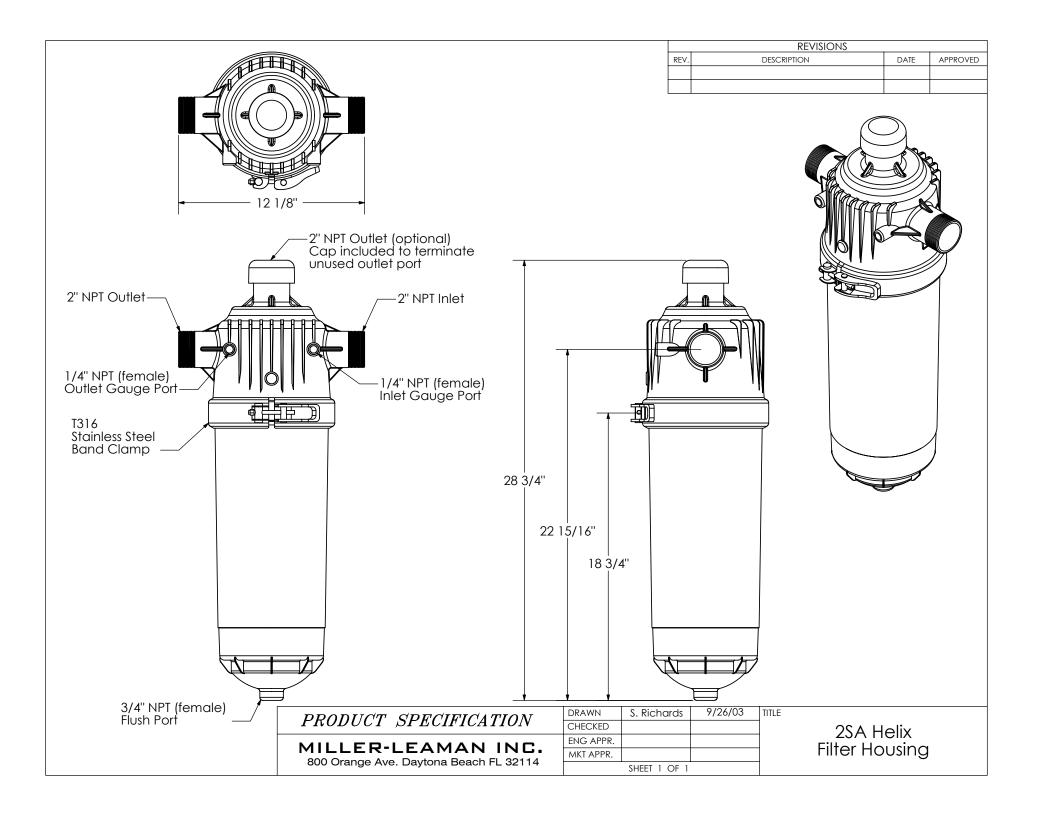


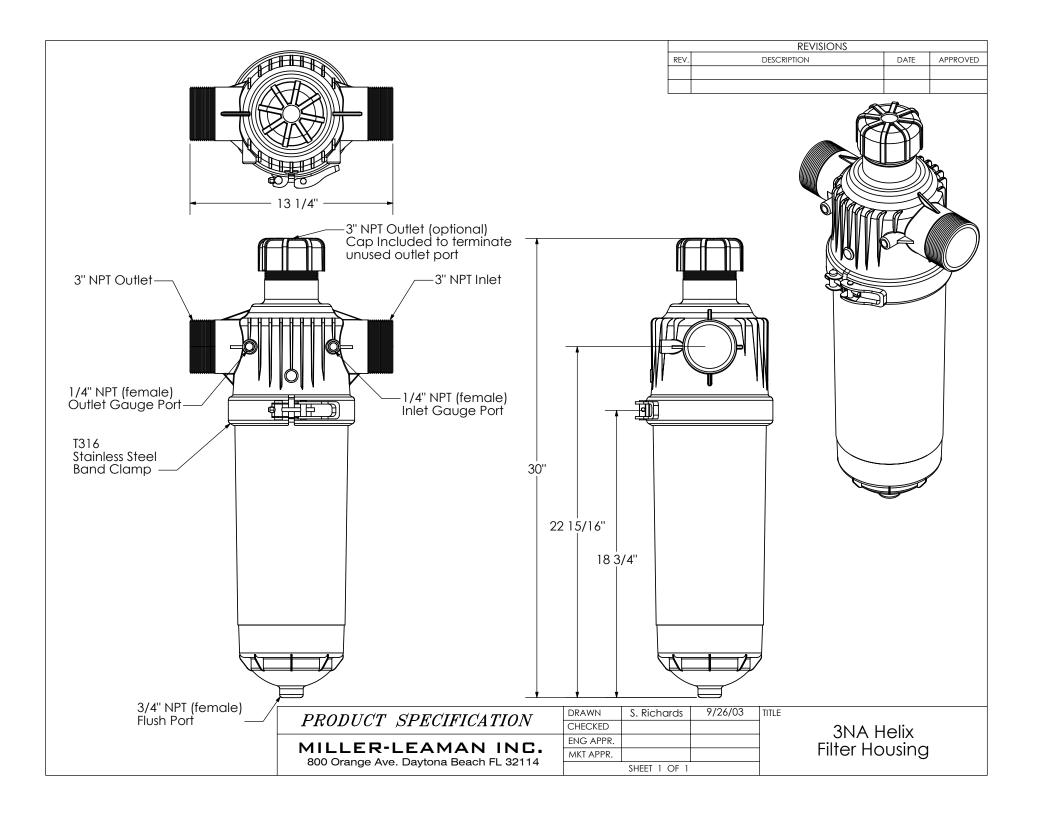
MODEL Number	MODEL Type	INLET/OUTLET Size & Type	FILTER SURFACE AREA (SQ. IN.)	FLUSH PORT CONNECTION SIZE	MAXIMUM FLOW (GPM)	MAXIMUM Pressure rating (PSI)	X (SE	Y E DIAGRAM ABO	Z VE)
HS -2NA-*	Regular	2"/NPT	186	3/4"	100	125 PSI	12 1/8"	24 1/8"	18"
HS -2SA-*	Super	2"/NPT	263	3/4"	100	125 PSI	12 1/8"	28 3/4"	22 15/16"
HS -3NA-*	Regular	3"/NPT	263	3/4"	200	125 PSI	13 1/4"	30"	22 15/16"
HS -2NW-*	Regular	2"/Victaulic	186	3/4"	100	125 PSI	12 1/8"	24 1/8"	18"
HS -2SW-*	Super	2"/Victaulic	263	3/4"	100	125 PSI	12 1/8"	28 3/4"	22 15/16"
HS -3NW-*	Regular	3"/Victaulic	263	3/4"	200	125 PSI	13 1/4"	30"	22 15/16"

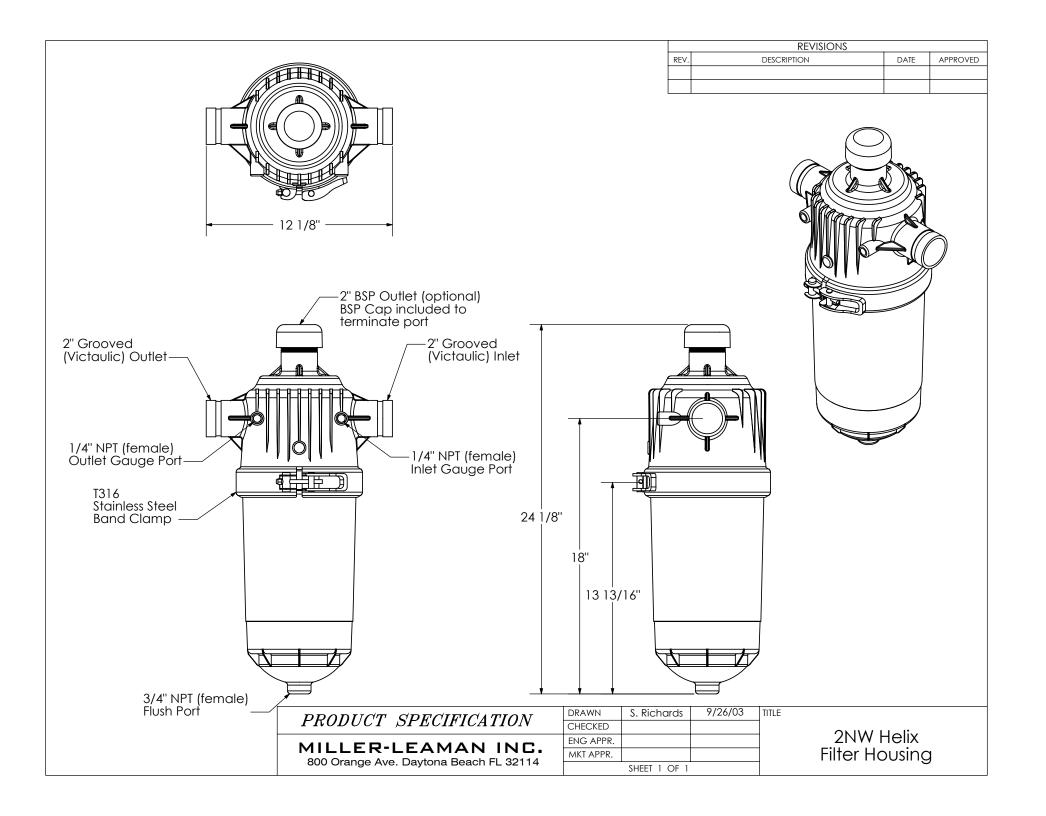
<sup>\*</sup> Please specify screen size when ordering. Example: HS-2NA - 100 = 2" NPT filter with 100 - mesh screen.

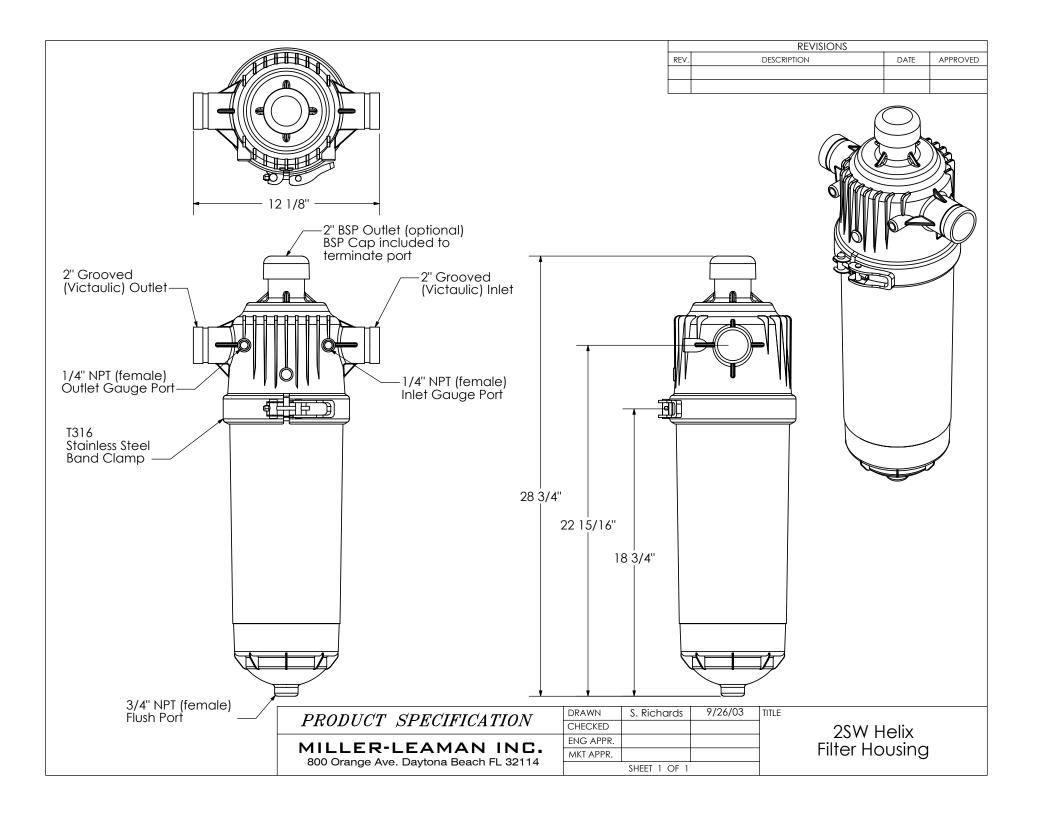
<sup>\*\*</sup> Screen cartridges for 2" regular models (HS-2NA and HS-2NW) and 2" super models (HS-2SA and HS-2SW) vary in size. The cartridge for the 2" regular models is 15.5" in height; The cartridge for the 2" super models is 20.5" in height. This means that the 2" super models have approximately 40% more surface area for filtration (186 sq. inches vs. 263 sq. inches).

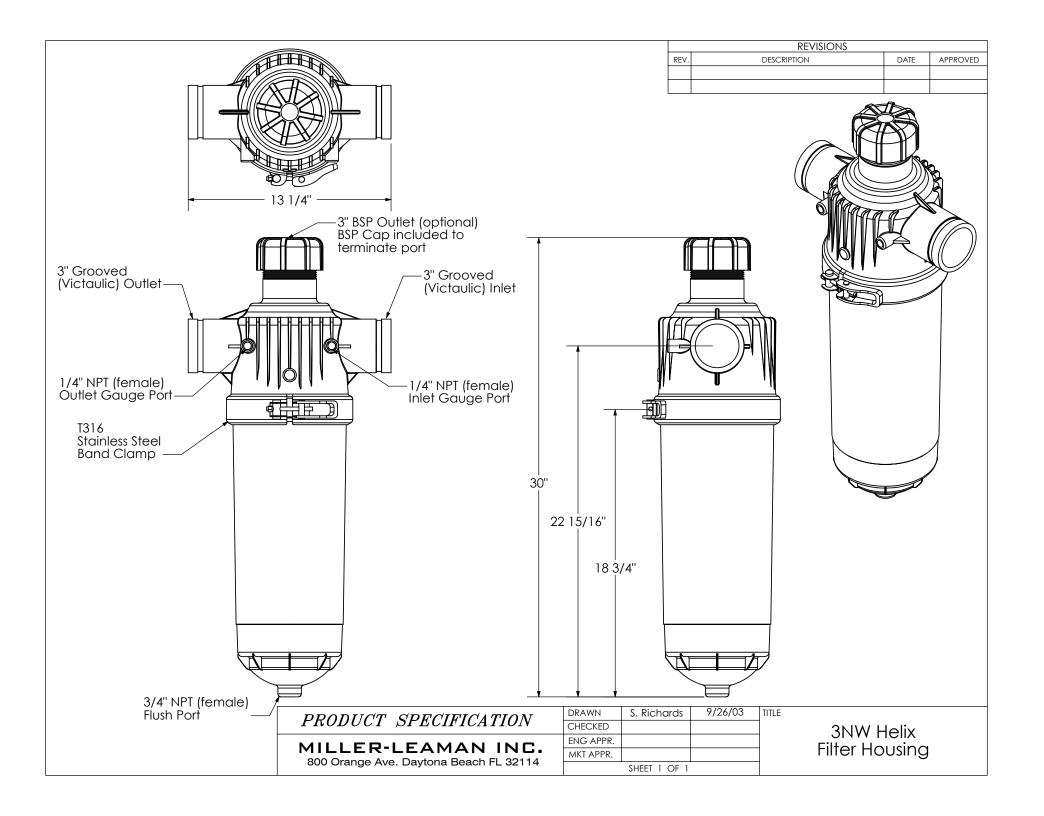


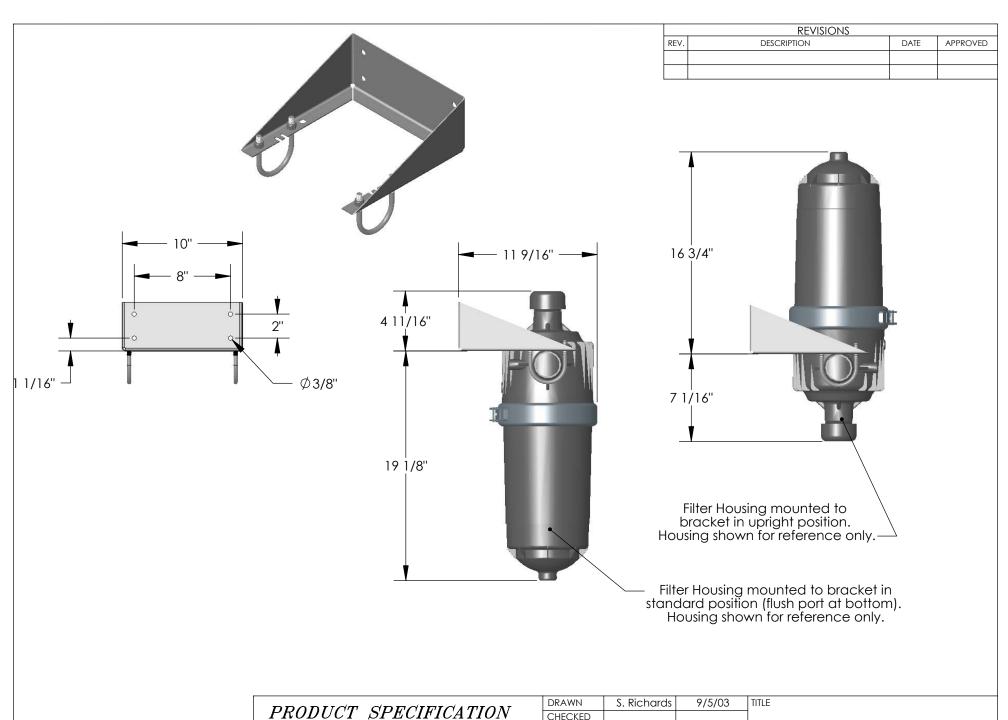








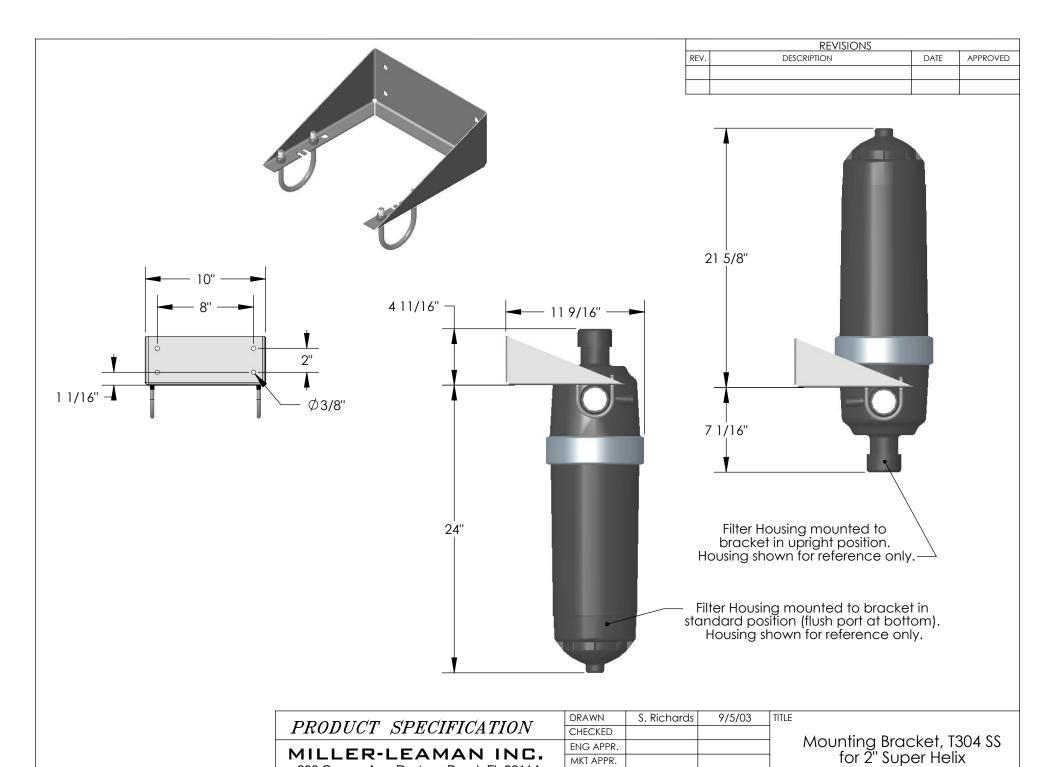




MILLER-LEAMAN	INC.
800 Orange Ave. Daytona Beach I	EL 32114

DRAWN	5. Richards	9/5/03	
CHECKED			
ENG APPR.			
MKT APPR.			
	SHEET 1 OF 1		

Mounting Bracket, T304 SS for 2" Helix



SHEET 1 OF 1

800 Orange Ave. Daytona Beach FL 32114

